

# **Lane County**

## Tax Distribution Detail

For November 1-3, 2023

Funds Distributed on November 20, 2023





To all Lane County Taxing Districts:

Below is a summary, and detailed documents, showing the amount paid to your district either by LGIP deposit or by ACH on November 20, 2023 for taxes collected 11-1-23 through 11-3-23.

The summary sheets are in alphabetical order however you may notice we have combined information for those of you who collect for multiple districts.

To find your detailed Fund Revenue Distribution sheet(s), please do a search (Ctrl+F) for your specific identifying fund-code located to the left of your district name. If you need to search for multiple districts, utilize Adobe's prior screen navigation keyboard shortcut (Alt + Left Arrow) which acts as a browser "back" button.

These reports are also available on our website at <a href="https://lanecounty.org/cms/One.aspx?">https://lanecounty.org/cms/One.aspx?</a>
<a href="mailto:portalId=3585881&pageId=4082568">portalId=3585881&pageId=4082568</a>

If you have any questions please contact:

- Kozue Perrault at kozue.perrault@lanecountyor.gov
- Seth Tilton at seth.m.tilton@lanecountyor.gov

<sup>\*</sup>Please note: Since early 2017, Lane County has posted all tax distribution reports online. Please note that Lane County will no longer be providing year end summary reports. All distribution information will be available at our website anytime. Please contact us if you need any assistance navigating to our website or obtaining your districts detailed information.



Fund-Code	District Name	Tax Distribution
45-4114	Alsea School District 7J	974.53
60-6004	Bailey Spencer Rural Fire Protection District	11,773.36
45-4052 47-4521	Bethel School District 52 Bethel School District 52 Bond	1,269,869.32 433,839.75
45-4090	Blachly School District	24,722.98
67-6705	Blue River Water District	1,456.26
50-5005	City of Coburg	62,788.83
50-5006	Coburg Urban Renewal	30,390.76
50-5010	City of Cottage Grove	382,688.45
50-5015 50-5160	City of Creswell Creswell Urban Renewal	80,538.48 8,408.76
50-5030 50-5031 50-5033	City of Eugene Eugene Urban Renewal Downtown Eugene Urban Renewal Riverfront	9,752,006.17 182,609.49 287,013.98
50-5035	City of Florence	208,084.97
50-5040	City of Junction City	242,781.18
50-5045	City of Lowell	13,347.39
50-5050	City of Oakridge	85,067.70
50-5055 50-5057 50-5056	City of Springfield Glenwood Urban Renewal Dist. Springfield Downtown UR	2,624,193.96 103,106.42 129,972.13
50-5060	City of Veneta	131,044.25
50-5065	City of Westfir	9,875.94
60-6008 62-6008	Coburg Rural Fire Protection District Coburg Rural Fire Protection District - BOND	53,636.08 0.01



Fund-Code	District Name	<b>Tax Distribution</b>
45-4040	Creswell School District 40	374,406.25
67-6707	Creswell Water Control District	121.29
45-4066	Crow-Applegate-Lorane School District 66	142,221.68
05-0000	Lane Education Service District	578,075.62
45-4071	Lowell School District 71	118,837.36
45-4079	Marcola School District 79J	97,630.43
68-9010	Dearborn Island Water Control	0.14
60-6020	Dexter Rural Fire Protection District	35,839.25
74-0000	Dexter Sanitary Dist.	1,379.17
60-6028	Eugene Rural Fire Protection District	30,222.29
45-4004	Eugene School District 4J	9,986,280.52
69-6925	Fern Ridge Library District	55,775.76
45-4028	Fern Ridge School District 28J	524,135.26
68-6830	Fertile District Improvement	0.15
50-5043	Florence Urban Renewal	52,072.16
67-6710	Glenwood Water District	12,068.52
60-6032	Goshen Rural Fire Protection District	43,427.89
60-6048	Pleasant Hill Rural Fire Protection District	32,393.12
45-4155 47-4111	Harrisburg School District 7 HARRISBURG SCHOOL DISTRICT	13,814.74 4,398.85
60-6034	Hazeldell Fire District	12,330.56
67-6715	Heceta Water District	0.01
60-6036	Junction City Rural Fire Protection District	113,458.68



Fund-Code 45-4069	<u>District Name</u> Junction City School District 69	Tax Distribution 581,451.35
68-6835	Junction City Water Control District	23,668.72
68-6836	Junction City Water Control District-SPECIAL	2,881.85
60-6039	Lake Creek Rural Fire Protection District	9,553.90
48-4180	Lane Community College	2,481,422.39
24-1789	LANE COUNTY General Fund	3,346,159.31
24-1900	LANE COUNTY General Fund (Late file penalty)	30,928.53
290-1706	Lane County Local Option	1,454,043.86
295-3626	Lane County Parks Local Option	421,719.21
36-1706	Lane County General Obligation Bonds	0.47
56-0000	CAFR Interest Tier 1	8,579.67
56-0001	CAFR Interest Tier 2	2,517.92
24-1001	REFUNDS & OVER/SHORT	96,512.15
24-0000	LC - REVENUE	1,277.63
24-0109	Lane County Misc Fees	1,050.00
60-6040	Lane Fire Authority	433,822.94
60-6030	Lane County Fire District #1	0.63
69-6950	Lane Library District	33,572.78
45-4143	Lincoln County School District 143	18,876.62
45-4170	Linn-Benton-Lincoln ESD	2,301.32
60-6042	Lorane Rural Fire Protection District	8,433.99
60-6044	Lowell Rural Fire Protection District	42,280.09
60-6060	Mapleton Fire Department	6,896.14
45-4032	Mapleton School District 32	67,806.66
67-6725	Marcola Water District	991.03
60-6072	McKenzie Fire & Rescue	118,014.06



Fund-Code	District Name	Tax Distribution
67-6727	McKenzie Palisades Water Supply Corp	463.69
45-4068	McKenzie School District 68	132,636.43
60-6045	Mohawk Valley Rural Fire Protection District	62,017.78
60-6046	Monroe Rural Fire Protection District	2,257.73
45-4102	Monroe School District 1J	6,022.79
45-4076	Oakridge School District 76	122,444.80
55-0000 55-0001 55-0002 55-0003	Oregon Dept. of Forestry Oregon Dept. of Forestry Oregon Dept. of Forestry Oregon Dept. of Forestry	23,708.53 22,602.25 40,896.29 42,667.12
57-0000	Manufactured Structure Ombudsman Fee	3,222.72
242-5766	Lane County Ext Svc Local Option - OSU	74,008.18
45-4001	Pleasant Hill School District 1	330,146.78
75-0000	Port of Siuslaw	25,394.73
67-6735	Rainbow Water & Fire District	115,409.59
70-7010	River Road Park & Rec District	147,255.79
68-6845	River Road Water Control Subdistrict 1	3.01
67-6740	River Road Water District	76,823.26
60-6052	Santa Clara Rural Fire Protection District	81,099.27
67-6900	Shangri La Water District	4,125.64
69-6975	Siuslaw Public Library District	78,101.45
60-6056	Siuslaw Rural Fire Protection District	211,188.84
45-4097	Siuslaw School District 97J	682,636.68
60-6065	South Lane Co. Fire & Rescue	242,912.18



Fund-Code	District Name	<b>Tax Distribution</b>
45-4045	South Lane School District 45J	789,956.17
45-4019	Springfield School District 19	2,610,603.42
60-6068	Swisshome Deadwood Rural Fire Protection District	5,974.10
60-6075	Upper McKenzie Rural Fire Protection District	17,613.07
68-6885	Upper Willamette Soil and Water District	169,011.99
50-5061	Veneta Urban Renewal Agency	63,820.58
65-0000	Western Lane Ambulance District	122,922.68
60-6080	Willakenzie Rural Fire Protection District	44,789.94
70-7020	Willamalane Park & Rec District	848,876.27
60-6084	Zumwalt Rural Fire Protection District	24,399.77
<u>Total</u>		\$ 44,779,857.59



District	Fund	Account	Description	Year	Period Revenue
LANE C	OUNTY				
	24-1789	LANE COUNTY			
		24-1789-27101	Revenue	2023	\$3,336,042.19
				2022	\$4,573.70
				2021	\$3,109.67
				2020	\$746.04
				2019	\$286.43
				2018	\$122.30
				2015	\$3.77
				2013	\$1.57
				2010	\$1.03
		24-1789-27102	Interest Revenue	2022	\$323.98
				2021	\$546.00
				2020	\$211.15
				2019	\$116.88
				2018	\$68.58
				2015	\$3.04
				2013	\$1.59
				2010	\$1.39
				Fund Total:	\$3,346,159.31
	24-1900	LATE FILING PENALTIES			
		24-1900-27101	Revenue	2023	\$30,831.71
				2022	\$46.85
				2021	\$27.09
				2020	\$7.51
				2019	\$2.49
				2018	\$0.99
				2015	\$0.03
				2013	\$0.01
				2010	\$0.01
		24-1900-27102	Interest Revenue	2022	\$3.32
				2021	\$4.77
				2020	\$2.13
				2019	\$1.02
				2018	\$0.56
				2015	\$0.02
				2013	\$0.01
				2010	\$0.01
				Fund Total:	\$30,928.53
	242-576	6015 LANE COUNTY EXT SVC LOCAL	OPTION		
		242-5766015-27101	Revenue	2023	\$73,800.87
				2022	\$101.12
				2021	\$68.62
				2020	\$8.83
				2019	\$3.39
				2018	\$1.45
		242-5766015-27102	Interest Revenue	2022	\$7.17
				2021	\$12.05
				2020	\$2.50
				2019	\$1.37
				2018	\$0.81
				Fund Total:	\$74,008.18



District	Fund	Account	Description		Year	Period Revenue
	290-170	06 LANE COUNTY LOCAL OPTION				
		290-1706-27101	Revenue		2023	\$1,449,659.59
					2022	\$1,986.47
					2021	\$1,348.20
					2020	\$323.83
					2019	\$124.24
					2018	\$49.65
					2015	\$1.62
					2013	\$0.66
		290-1706-27102	Interest Revenue		2022	\$140.70
					2021	\$236.72
					2020	\$91.65
					2019	\$50.70
					2018	\$27.84
					2015	\$1.31
					2013	\$0.68
				Fund	l Total:	\$1,454,043.86
	295-362	26290 LANE COUNTY PARKS LOCAL	OPTION			
		295-3626290-27101	Revenue		2023	\$421,719.21
				Fund	Total:	\$421,719.21
	36-1706	S LANE COUNTY - BOND				
		36-1706-27101	Revenue		2013	\$0.13
					2010	\$0.09
		36-1706-27102	Interest Revenue		2013	\$0.13
					2010	\$0.12
				Fund	Total:	\$0.47
				District	Total:	\$5,326,859.56
				Totals by Year:	2023	\$5,312,053.57
				-	2022	\$7,183.31
					2021	\$5,353.12
					2020	\$1,393.64
					2019	
					2019	\$586.52
						\$586.52 \$272.18
					2018	\$272.18





Run: 11/13/2023 5:02:17 PM

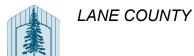
## Fund Revenue Distribution For Period

From 11-01-2023 To 11-03-2023

District	Fund	Account	Description	Year	Period Revenue
LANE CO	OUNTY -	- MISCELLANEOUS REVENUE			
	01-900	0 PREPAYMENTS			
		01-9000-27101-011	Prepay Suspense	2023	\$0.00
				Fund Total:	\$0.00
	1001	REFUNDS & OVER/SHORT			
		01-0000-11002	Over and Short	2023	\$22.52
		01-0000-27105	Refund	2023	\$96,489.63
				Fund Total:	\$96,512.15
	24-000	0 LC - REVENUE			
		24-0000-27101	Revenue	2022	\$40.00
				2020	\$20.00
				2019	\$630.31
				2018	\$429.84
				2010	\$18.08
		24-2710450-46652	Warrant Recording Fee Revenue	2022	\$64.00
				2020	\$32.00
				2010	\$28.93
		24-2710460-46652	HCSD Recording Fee Revenue	2010	\$14.47
				Fund Total:	\$1,277.63
	24-010	9 LC - MISC FEES			
		24-0109-43350-020	Late Filing Fees	2023	\$310.00
		24-0109-43370-040	Foreclosure Fee	2019	\$100.00
				2018	\$225.00
		24-0109-46684-020	AT Application Fee	2023	\$100.00
		24-0109-48985-040	Bank Return Item Fee	2023	\$315.00
				Fund Total:	\$1,050.00
				District Total:	\$98,839.78
				Totals by Year: 2023	\$97,237.15
				2022	\$104.00
				2020	\$52.00
				2019	\$730.31
				2018	\$654.84
				2010	\$61.48



District	Fund	Account	Description	Year	Period Revenue
STATE (	OF OREG	ON			
	56-0000	CAFR INTEREST TIER 1			
		56-0000-27102	Interest Revenue	2022	\$2,316.16
				2021	\$3,818.81
				2020	\$1,486.60
				2019	\$643.26
				2018	\$274.57
				2015	\$20.38
				2013	\$10.72
				2010	\$9.17
				Fund Total:	\$8,579.67
	56-0001	<b>CAFR INTEREST TIER 2</b>			
		56-0001-27102	Interest Revenue	2022	\$665.41
				2021	\$1,121.42
				2020	\$427.96
				2019	\$196.84
				2018	\$94.32
				2015	\$6.01
				2013	\$3.18
				2010	\$2.78
				Fund Total:	\$2,517.92
				District Total:	\$11,097.59
				Totals by Year: 2022	\$2,981.57
				2021	\$4,940.23
				2020	\$1,914.56
				2019	\$840.10
				2018	\$368.89
				2015	\$26.39
				2013	\$13.90
				2010	\$11.95



District	Fund	Account	Description	Year	Period Revenue
CITY OF	COBUR	G			
	50-5005	CITY OF COBURG			
		50-5005-27101	Revenue	2023	\$62,609.36
				2022	\$85.08
				2021	\$58.21
				2020	\$13.98
				2019	\$5.23
				2018	\$2.07
				2015	\$0.06
				2013	\$0.02
				2010	\$0.02
		50-5005-27102	Interest Revenue	2022	\$3.70
				2021	\$6.29
				2020	\$2.45
				2019	\$1.46
				2018	\$0.85
				2015	\$0.03
				2013	\$0.01
				2010	\$0.01
				Fund Total:	\$62,788.83
				District Total:	\$62,788.83
				Totals by Year: 2023	\$62,609.36
				2022	\$88.78
				2021	\$64.50
				2020	\$16.43
				2019	\$6.69
				2018	\$2.92
				2015	\$0.09
				2013	\$0.03

\$0.03



OREGON					
District	Fund	Account	Description	Year	Period Revenue
CITY OF	COTTAC	GE GROVE			
	50-5010	CITY OF COTTAGE GROVE			
		50-5010-27101	Revenue	2023	\$381,588.17
				2022	\$522.60
				2021	\$355.32
				2020	\$84.57
				2019	\$32.28
				2018	\$13.77
				2015	\$0.43
				2013	\$0.18
				2010	\$0.12
		50-5010-27102	Interest Revenue	2022	\$22.76
				2021	\$38.35
				2020	\$14.79
				2019	\$8.99
				2018	\$5.70
				2015	\$0.21
				2013	\$0.11
				2010	\$0.10
				Fund Total	\$382,688.45
				District Total	\$382,688.45
				Totals by Year: 2023	\$381,588.17
				2022	\$545.36
				2021	\$393.67
				2020	\$99.36
				2019	\$41.27
				2018	\$19.47
				2015	\$0.64

\$0.22



District	Fund	Account	Description	Year	Period Revenue
CITY OF	CRESW	ELL			
	50-5015	CITY OF CRESWELL			
		50-5015-27101	Revenue	2023	\$80,305.39
				2022	\$110.13
				2021	\$75.29
				2020	\$18.14
				2019	\$7.04
				2018	\$2.97
				2015	\$0.09
				2013	\$0.04
				2010	\$0.02
		50-5015-27102	Interest Revenue	2022	\$4.80
				2021	\$8.13
				2020	\$3.18
				2019	\$1.95
				2018	\$1.23
				2015	\$0.04
				2013	\$0.02
				2010	\$0.02
				Fund Total:	\$80,538.48
				District Total:	\$80,538.48
				Totals by Year: 2023	\$80,305.39
				2022	\$114.93
				2021	\$83.42
				2020	\$21.32
				2019	\$8.99
				2018	\$4.20
				2015	\$0.13
				2013	\$0.06

\$0.04



## Fund Revenue Distribution For Period

From 11-01-2023 To 11-03-2023

District	Fund	Account	Description		Year	Period Revenue
CITY OF	EUGENE	į				
	50-5030	CITY OF EUGENE				
		50-5030-27101	Revenue		2023	\$9,723,816.26
					2022	\$13,264.77
					2021	\$9,155.23
					2020	\$2,201.66
					2019	\$841.69
					2018	\$362.18
					2015	\$10.96
					2013	\$4.57
			_		2010	\$3.11
		50-5030-27102	Interest Revenue		2022	\$577.56
					2021	\$988.14
					2020	\$384.85
					2019	\$234.45
					2018	\$150.00
					2015	\$5.38
					2013 2010	\$2.81
					2010	\$2.55
				Fund	l Total:	\$9,752,006.17
				Distric	t Total:	\$9,752,006.17
				Totals by Year:	2023	\$9,723,816.26
					2022	\$13,842.33
					2021	\$10,143.37
					2020	\$2,586.51
					2019	\$1,076.14
					2018	\$512.18
					2015	\$16.34
					2013	\$7.38
					2010	\$5.66



District	Fund	Account	Description	Year	Period Revenue
CITY OF	FLORE	NCE			
	50-5035	CITY OF FLORENCE			
		50-5035-27101	Revenue	2023	\$207,468.77
				2022	\$285.51
				2021	\$202.84
				2020	\$48.88
				2019	\$18.79
				2018	\$8.02
				2015	\$0.25
				2013	\$0.12
				2010	\$0.08
		50-5035-27102	Interest Revenue	2022	\$12.43
				2021	\$21.91
				2020	\$8.55
				2019	\$5.23
				2018	\$3.32
				2015	\$0.13
				2013	\$0.07
				2010	\$0.07
				Fund Total:	\$208,084.97
				District Total:	\$208,084.97
				Totals by Year: 2023	\$207,468.77
				2022	\$297.94
				2021	\$224.75
				2020	\$57.43
				2019	\$24.02
				2018	\$11.34
				2015	\$0.38
				2013	\$0.19

\$0.15



#### Fund Revenue Distribution For Period

From 11-01-2023 To 11-03-2023

District Fund Account	Description	Year	Period Revenue
CITY OF JUNCTION CITY			
50-5040 CITY OF JUNCTION CITY			
50-5040-27101	Revenue	2023	\$242,136.69
		2022	\$304.25
		2021	\$211.02
		2020	\$48.77
		2019	\$18.94
		2018	\$7.83
		2015	\$0.23
		2013	\$0.09
		2010	\$0.06
50-5040-27102	Interest Revenue	2022	\$13.25
		2021	\$22.78
		2020	\$8.53
		2019	\$5.27
		2018	\$3.24
		2015	\$0.12
		2013	\$0.06
		2010	\$0.05
		Fund Total:	\$242,781.18
		District Total:	\$242,781.18
		Totals by Year: 2023	\$242,136.69
		2022	\$317.50
		2021	\$233.80
		2020	\$57.30
		2019	\$24.21
		2018	\$11.07
		2015	\$0.35
		2013	\$0.15
		2010	\$0.11



## Fund Revenue Distribution For Period

From 11-01-2023 To 11-03-2023

S0-5045   CITY OF LOWELL   Found   Fevenue   S0-2021   \$13,310.53	District	Fund	Account	Description		Year	Period Revenue
So-5045-27101   Revenue   2023   \$13,310.53	CITY OF	LOWEL	L				
2022   \$17.57		50-5045	CITY OF LOWELL				
12.29			50-5045-27101	Revenue		2023	\$13,310.53
Second						2022	\$17.57
2019   \$0.99   2018   \$0.42   2015   \$0.01   2013   \$0.01   \$0.5045-27102   Interest Revenue   2022   \$0.76   2021   \$1.34   2020   \$0.45   2019   \$0.28   2015   \$0.01   \$1.3,347.39   \$0.01   \$1.3,347.39   \$0.01   \$1.3,347.39   \$0.01   \$1.3,347.39   \$0.01   \$1.3,347.39   \$0.01   \$1.3,347.39   \$0.01   \$1.3,347.39   \$0.01   \$1.3,347.39   \$0.01   \$0						2021	\$12.29
2018   \$0.42   2015   \$0.01   2013   \$0.01   2013   \$0.01   2013   \$0.01   2013   \$0.01   2013   \$0.01   2012   \$0.76   \$0.01   \$0.02   \$0.76   \$0.02   \$0.45   \$0.09   \$0.28   \$0.17   \$0.01   \$0.01   \$0.01   \$0.01   \$0.01   \$0.01   \$0.01   \$0.01   \$0.02   \$0.01   \$0.01   \$0.02   \$0.01   \$0.02   \$0.01   \$0.02   \$0.0						2020	\$2.56
Solid						2019	\$0.99
So-5045-27102   Interest Revenue   2013   \$0.01						2018	\$0.42
So-5045-27102   Interest Revenue   2022   \$0.76						2015	\$0.01
2021   \$1.34     2020   \$0.45     2019   \$0.28     2018   \$0.17     2015   \$0.01     Fund Total:						2013	\$0.01
2020   \$0.45			50-5045-27102	Interest Revenue		2022	\$0.76
2019   \$0.28     2018   \$0.17     2015   \$0.01     Fund Total:						2021	\$1.34
Totals by Year: 2021   \$13,347.39						2020	
Totals by Year: 2023   \$13,347.39						2019	\$0.28
Fund Total: \$13,347.39  District Total: \$13,347.39  Totals by Year: 2023 \$13,310.53 2022 \$18.33 2021 \$13.63 2020 \$3.01 2019 \$1.27 2018 \$0.59 2015 \$0.02						2018	\$0.17
District Total:       \$13,347.39         Totals by Year:       2023       \$13,310.53         2022       \$18.33         2021       \$13.63         2020       \$3.01         2019       \$1.27         2018       \$0.59         2015       \$0.02						2015	\$0.01
Totals by Year: 2023 \$13,310.53 2022 \$18.33 2021 \$13.63 2020 \$3.01 2019 \$1.27 2018 \$0.59 2015 \$0.02					Fund	Total:	\$13,347.39
2022 \$18.33 2021 \$13.63 2020 \$3.01 2019 \$1.27 2018 \$0.59 2015 \$0.02					District	Total:	\$13,347.39
2021 \$13.63 2020 \$3.01 2019 \$1.27 2018 \$0.59 2015 \$0.02					Totals by Year:	2023	\$13,310.53
2020 \$3.01 2019 \$1.27 2018 \$0.59 2015 \$0.02						2022	\$18.33
2019 \$1.27 2018 \$0.59 2015 \$0.02						2021	\$13.63
2019 \$1.27 2018 \$0.59 2015 \$0.02						2020	\$3.01
2018 \$0.59 2015 \$0.02							
2015 \$0.02							



OREGON	7				
District	Fund	Account	Description	Year	Period Revenue
CITY OF	OAKRIE	OGE			
	50-5050	CITY OF OAKRIDGE			
		50-5050-27101	Revenue	2023	\$84,820.96
				2022	\$117.62
				2021	\$79.24
				2020	\$18.89
				2019	\$7.32
				2018	\$3.09
				2015	\$0.09
				2013	\$0.04
				2010	\$0.03
		50-5050-27102	Interest Revenue	2022	\$5.12
				2021	\$8.56
				2020	\$3.31
				2019	\$2.04
				2018	\$1.28
				2015	\$0.05
				2013	\$0.03
				2010	\$0.03
				Fund Total:	\$85,067.70
				District Total:	\$85,067.70
				Totals by Year: 2023	\$84,820.96
				2022	\$122.74
				2021	\$87.80
				2020	\$22.20
				2019	\$9.36
				2018	\$4.37
				2015	\$0.14
				2013	\$0.07
				2010	ψ0.07

\$0.06



## Fund Revenue Distribution For Period

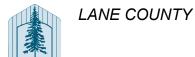
From 11-01-2023 To 11-03-2023

District	Fund	Account	Description		Year	Period Revenue
CITY OF	SPRING	FIELD				
	50-5055	CITY OF SPRINGFIELD				
		50-5055-27101	Revenue		2023	\$2,616,588.86
					2022	\$3,622.69
					2021	\$2,439.13
					2020	\$586.71
					2019	\$230.47
					2018	\$92.32
					2015	\$2.86
					2013	\$1.26
		50 5055 07400			2010	\$0.83
		50-5055-27102	Interest Revenue		2022	\$157.73
					2021 2020	\$263.25
					2020	\$102.55 \$64.18
					2019	\$38.23
					2015	\$1.41
					2013	\$0.79
					2010	\$0.69
				Fund	Total:	\$2,624,193.96
				Distric	Total:	\$2,624,193.96
				Totals by Year:	2023	\$2,616,588.86
					2022	\$3,780.42
					2021	\$2,702.38
					2020	\$689.26
					2019	\$294.65
					2018	\$130.55
					2015	\$4.27
					2013	\$2.05
					2010	\$1.52



OREGON	7				
District	Fund	Account	Description	Year	Period Revenue
CITY OF	VENETA	1			
	50-5060	CITY OF VENETA			
		50-5060-27101	Revenue	2023	\$130,667.35
				2022	\$177.83
				2021	\$123.06
				2020	\$28.83
				2019	\$11.02
				2018	\$4.71
				2015	\$0.14
				2013	\$0.06
				2010	\$0.04
		50-5060-27102	Interest Revenue	2022	\$7.74
				2021	\$13.28
				2020	\$5.03
				2019	\$3.07
				2018	\$1.95
				2015	\$0.07
				2013	\$0.04
				2010	\$0.03
				Fund Total:	\$131,044.25
				District Total:	\$131,044.25
				Totals by Year: 2023	\$130,667.35
				2022	\$185.57
				2021	\$136.34
				2020	\$33.86
				2019	\$14.09
				2018	\$6.66
				2015	\$0.21
				2013	\$0.10
					*****

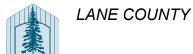
\$0.07



## Fund Revenue Distribution For Period

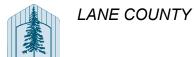
From 11-01-2023 To 11-03-2023

District	Fund	Account	Description	Year	Period Revenue
CITY OI	WESTF	IR			
	50-506	5 CITY OF WESTFIR			
		50-5065-27101	Revenue	2023	\$9,846.61
				2022	\$13.91
				2021	\$9.45
				2020	\$2.27
				2019	\$0.88
				2018	\$0.37
				2015	\$0.01
		50-5065-27102	Interest Revenue	2022	\$0.61
				2021	\$1.02
				2020	\$0.39
				2019	·
				2018	· ·
				2015	\$0.01
				Fund Tota	\$9,875.94
				District Tota	\$9,875.94
				Totals by Year: 2023	\$9,846.61
				2022	\$14.52
				2021	\$10.47
				2020	\$2.66
				2019	
				2018	
				2015	



District	Fund	Account	Description		Year	Period Revenue
BAILEY	SPENCE	R RURAL FIRE PROTECTION DIS				
	60-6004	BAILEY SPENCER RFPD				
		60-6004-27101	Revenue		2023	\$11,741.55
					2022	\$15.05
					2021	\$10.27
					2020	\$2.46
					2019	\$0.95
					2018	\$0.41
					2015	\$0.01
					2013	\$0.01
		60-6004-27102	Interest Revenue		2022	\$0.66
					2021	\$1.11
					2020	\$0.43
					2019	\$0.27
					2018	\$0.17
					2015	\$0.01
				Fund	l Total:	\$11,773.36
				Distric	t Total:	\$11,773.36
				Totals by Year:	2023	\$11,741.55
					2022	\$15.71
					2021	\$11.38
					2020	\$2.89
					2019	\$1.22
					2018	\$0.58
					2015	\$0.02
					2013	\$0.01


Page 1



District	Fund	Account	Description	Year	Period Revenue
COBUR	G RURAI	L FIRE PROTECTION DISTRICT			
	60-600	8 COBURG RFPD			
		60-6008-27101	Revenue	2023	\$53,481.86
				2022	\$73.02
				2021	\$50.07
				2020	\$11.96
				2019	\$4.52
				2018	\$1.85
				2015	\$0.05
				2013	\$0.02
		60 6000 27102	Interest Revenue	2010 2022	\$0.01 \$3.18
		60-6008-27102	interest Revenue	2022	
				2021	\$5.40 \$2.08
				2019	\$2.00 \$1.25
				2018	\$0.77
				2015	\$0.02
				2013	\$0.01
				2010	\$0.01
				Fund Total:	\$53,636.08
	62-600	8 COBURG RFPD - BOND			
		62-6008-27101	Revenue	2015	\$0.01
				Fund Total:	\$0.01
				District Total:	\$53,636.09
				Totals by Year: 2023	\$53,481.86
				2022	\$76.20
				2021	\$55.47
				2020	\$14.04
				2019	\$5.77
				2018	\$2.62
				2015	\$0.08
				2013	\$0.03
				2010	\$0.02



OREGON			From 11-01-2023 16 11-03-2023		
District	Fund	Account	Description	Year	Period Revenue
DEXTER	RURAL	FIRE PROTECTION DISTRICT			
	60-6020	DEXTER RFPD			
		60-6020-27101	Revenue	2023	\$35,746.61
				2022	\$49.11
				2021	\$26.48
				2020	\$6.33
				2019	\$2.41
				2018	\$1.03
				2015	\$0.03
				2013	\$0.01
				2010	\$0.01
		60-6020-27102	Interest Revenue	2022	\$2.13
				2021	\$2.86
				2020	\$1.12
				2019	\$0.66
				2018	\$0.42
				2015	\$0.02
				2013	\$0.01
				2010	\$0.01
				Fund Total:	\$35,839.25
				District Total:	\$35,839.25
				Totals by Year: 2023	\$35,746.61
				2022	\$51.24
				2021	\$29.34
				2020	\$7.45
				2019	\$3.07
				2018	\$1.45
				2015	\$0.05
				2013	\$0.02
				2010	\$0.02



OREGON			F10111 11-01-2023 10 11-03-20		
District	Fund	Account	Description	Year	Period Revenue
EUGENE	RURAL	FIRE PROTECTION DISTRICT 1			
	60-6028	B EUGENE RFPD 1			
		60-6028-27101	Revenue	2023	\$30,135.00
				2022	\$41.28
				2021	\$28.09
				2020	\$6.86
				2019	\$2.62
				2018	\$1.12
				2015	\$0.03
				2013	\$0.01
				2010	\$0.01
		60-6028-27102	Interest Revenue	2022	\$1.80
				2021	\$3.03
				2020	\$1.20
				2019	\$0.73
				2018	\$0.47
				2015	\$0.02
				2013	\$0.01
				2010	\$0.01
				Fund Total:	\$30,222.29
				District Total:	\$30,222.29
				Totals by Year: 2023	\$30,135.00
				2022	\$43.08
				2021	\$31.12
				2020	\$8.06
				2019	\$3.35
				2018	\$1.59
				2015	\$0.05
				2013	\$0.02
				2010	\$0.02



District	Fund	Account	Description	Year	Period Revenue
GOSHE	N RURAL	FIRE PROTECTION DISTRICT			
	60-6032	GOSHEN RFPD			
		60-6032-27101	Revenue	2023	\$43,302.84
				2022	\$58.80
				2021	\$39.51
				2020	\$9.47
				2019	\$4.57
				2018	\$1.96
				2015	\$0.06
				2013	\$0.03
				2010	\$0.01
		60-6032-27102	Interest Revenue	2022	\$2.57
				2021	\$4.26
				2020	\$1.66
				2019	\$1.28
				2018	\$0.81
				2015	\$0.03
				2013	\$0.02
				2010	\$0.01
				Fund Total:	\$43,427.89
				District Total:	\$43,427.89
				Totals by Year: 2023	\$43,302.84
				2022	\$61.37
				2021	\$43.77
				2020	\$11.13
				2019	\$5.85
				2018	\$2.77
				2015	\$0.09
				2013	\$0.05

\$0.02



HAZELDELL RURAL FIRE PROTECTION DISTRICT  60-6034	District	Fund	Account	Description		Year	Period Revenue
60-6034-27101 Revenue 2023 \$12,294.45 2022 \$16.94 2020 \$2.83 2019 \$1.08 2018 \$0.46 2015 \$0.01 2013 \$0.01 2013 \$0.01 2013 \$0.01 2013 \$0.01 2013 \$0.01 2013 \$0.01 2013 \$0.01 2013 \$0.01 2014 \$1.27 2020 \$0.49 2019 \$0.30 2018 \$0.19 2019 \$0.30 2018 \$0.19 2019 \$0.30 2018 \$0.19 2015 \$0.01 2016 \$12,330.56 2017 \$12,330.56 2018 \$0.19 2019 \$1.38 2019 \$1.30.56 2020 \$3.32 2019 \$1.30.66 2020 \$3.32 2019 \$1.30.66 2020 \$3.32 2019 \$1.30.66 2020 \$3.32 2019 \$1.30.66	HAZELD	ELL RUF	RAL FIRE PROTECTION DISTRICT				
\$16.94   2022   \$16.94   2021   \$11.79   2020   \$2.83   2019   \$1.08   2018   \$0.46   2015   \$0.01   \$		60-6034	HAZELDELL RFPD				
\$11.79   2020   \$2.83   2019   \$1.08   2016   \$0.01   \$1.08   \$0.46   \$0.01			60-6034-27101	Revenue		2023	\$12,294.45
2020   \$2.83   2019   \$1.08   2018   \$0.46   2015   \$0.01   2013   \$0.01   2013   \$0.01   2013   \$0.01   2013   \$0.01   2013   \$0.01   2013   \$0.01   2022   \$0.73   2021   \$1.27   2020   \$0.49   2019   \$0.30   2018   \$0.19   2015   \$0.01   \$0.10   \$0.0						2022	\$16.94
\$\begin{array}{cccccccccccccccccccccccccccccccccccc						2021	\$11.79
2018   \$0.46   2015   \$0.01   \$0.01   \$0.01   \$0.01   \$0.01   \$0.01   \$0.01   \$0.01   \$0.01   \$0.01   \$0.01   \$0.01   \$0.01   \$0.01   \$0.02   \$0.73   \$0.01   \$0.22   \$0.73   \$0.02   \$0.49   \$0.20   \$0.49   \$0.09   \$0.30   \$0.01   \$0.01   \$0.01   \$0.01   \$0.01   \$0.01   \$0.01   \$0.01   \$0.01   \$0.01   \$0.00						2020	\$2.83
Continue						2019	\$1.08
Continue						2018	\$0.46
Interest Revenue   2022   \$0.73						2015	\$0.01
2021   \$1.27   2020   \$0.49   2019   \$0.30   2018   \$0.19   2015   \$0.01   \$12,330.56   \$12,330.56   \$12,294.45   \$2022   \$17.67   2021   \$13.06   2020   \$3.32   2019   \$1.38   2018   \$0.65   2015   \$0.02						2013	\$0.01
2020   \$0.49   2019   \$0.30   2018   \$0.19   2015   \$0.01			60-6034-27102	Interest Revenue			
2019   \$0.30   2018   \$0.19   2015   \$0.01   \$0.01   \$0.01   \$0.00						2021	\$1.27
2018   \$0.19   2015   \$0.01							
Totals by Year: 2023   \$12,330.56     Totals by Year: 2023   \$12,294.45     2021   \$13.06     2020   \$3.32     2019   \$1.38     2018   \$0.65     2015   \$0.001							
Fund Total: \$12,330.56  District Total: \$12,330.56  Totals by Year: 2023 \$12,294.45 2022 \$17.67 2021 \$13.06 2020 \$3.32 2019 \$1.38 2018 \$0.65 2015 \$0.02							
District Total:       \$12,330.56         Totals by Year:       2023       \$12,294.45         2022       \$17.67         2021       \$13.06         2020       \$3.32         2019       \$1.38         2018       \$0.65         2015       \$0.02						2015	\$0.01
Totals by Year: 2023 \$12,294.45 2022 \$17.67 2021 \$13.06 2020 \$3.32 2019 \$1.38 2018 \$0.65 2015 \$0.02					Fund	d Total:	\$12,330.56
2022 \$17.67 2021 \$13.06 2020 \$3.32 2019 \$1.38 2018 \$0.65 2015 \$0.02					Distric	t Total:	\$12,330.56
2021 \$13.06 2020 \$3.32 2019 \$1.38 2018 \$0.65 2015 \$0.02					Totals by Year:	2023	\$12,294.45
2020 \$3.32 2019 \$1.38 2018 \$0.65 2015 \$0.02						2022	\$17.67
2019 \$1.38 2018 \$0.65 2015 \$0.02						2021	\$13.06
2019 \$1.38 2018 \$0.65 2015 \$0.02						2020	\$3.32
2018 \$0.65 2015 \$0.02							
2015 \$0.02							



IUNCTION CITY RURAL FIRE PROTECTION DIST	District	_	Account	Description	Year	Period Revenue
Revenue   2023   \$113,146.93   \$114.759   \$101.28   \$1						
60-6036-27101 Revenue 2023 \$113,146.93 2022 \$147.95 2020 \$23.83 2020 \$23.83 2019 \$9.20 2018 \$3.84 2015 \$0.12 2013 \$0.06 2013 \$0.06 2013 \$0.06 2014 \$10.28 2015 \$0.12 2015 \$0.06 2016 \$1.59 2020 \$4.17 2018 \$1.59 2020 \$4.17 2019 \$2.57 2018 \$1.59 2015 \$0.06 2015 \$0.06 2015 \$0.06 2016 \$0.00 2017 \$0.00 2018 \$1.59 2019 \$2.57 2018 \$1.59 2019 \$0.00 2010 \$0.00 2010 \$0.00 2010 \$0.00 2010 \$0.00 2010 \$0.00 2010 \$0.00 2010 \$0.00 2010 \$0.00 2010 \$0.00 2010 \$0.00 2010 \$0.00 2010 \$0.00 2010 \$0.00 2010 \$0.00 2010 \$113,458.68 2012 \$113,458.68 2012 \$113,458.68 2012 \$113,458.68 2012 \$113,458.68 2012 \$113,458.68 2012 \$113,458.68 2013 \$113,458.68 2014 \$11.27 2018 \$1.57 2018 \$1.57 2018 \$1.57 2018 \$1.57 2018 \$1.57 2018 \$1.57 2018 \$5.43 2019 \$11.77 2018 \$5.43	JUNCTIO					
2022   \$147.59		60-6036		Davanua	2022	¢442 446 02
Second			60-6036-27 10 1	Revenue		
2020   \$23.83   \$2019   \$9.20   \$2018   \$3.84   \$2015   \$0.12   \$2013   \$0.06   \$2015   \$0.12   \$2013   \$0.06   \$2010   \$0.03   \$2010   \$0.03   \$2010   \$2015   \$2015   \$2015   \$2015   \$2015   \$2015   \$2010   \$201						
2019   \$9.20						
2018   \$3.84   2015   \$0.12   2013   \$0.06   \$0.03   \$0.06   \$0.03   \$0.06   \$0.03   \$0.06   \$0.03   \$0.06   \$0.03   \$0.06   \$0.03   \$0.06   \$0.03   \$0.06   \$0.03   \$0.04   \$0.03   \$0.04   \$0.02						
Company						
Continue						
Solid Soli						
Interest Revenue   2022   \$6.42						
2021   \$10.93     2020   \$4.17     2019   \$2.57     2018   \$1.59     2015   \$0.06     2013   \$0.04     2010   \$0.02     Fund Total:			60-6036-27102	Interest Revenue		
2020						
2019   \$2.57						
2018   \$1.59   \$0.06   \$2015   \$0.06   \$2013   \$0.04   \$0.02   \$0.02   \$113,458.68   \$1.59   \$1.59					2019	\$2.57
2013   \$0.04   \$0.02					2018	\$1.59
Totals by Year: 2023   \$113,458.68					2015	\$0.06
Fund Total: \$113,458.68  District Total: \$113,458.68  Totals by Year: 2023 \$113,146.93 2022 \$154.01 2021 \$112.21 2020 \$28.00 2019 \$11.77 2018 \$5.43 2015 \$0.18					2013	\$0.04
District Total:       \$113,458.68         Totals by Year:       2023       \$113,146.93         2022       \$154.01         2021       \$112.21         2020       \$28.00         2019       \$11.77         2018       \$5.43         2015       \$0.18					2010	\$0.02
Totals by Year: 2023 \$113,146.93 2022 \$154.01 2021 \$112.21 2020 \$28.00 2019 \$11.77 2018 \$5.43 2015 \$0.18					Fund Total:	\$113,458.68
2022 \$154.01 2021 \$112.21 2020 \$28.00 2019 \$11.77 2018 \$5.43 2015 \$0.18					District Total:	\$113,458.68
2021 \$112.21 2020 \$28.00 2019 \$11.77 2018 \$5.43 2015 \$0.18					Totals by Year: 2023	\$113,146.93
2020 \$28.00 2019 \$11.77 2018 \$5.43 2015 \$0.18					2022	\$154.01
2020 \$28.00 2019 \$11.77 2018 \$5.43 2015 \$0.18					2021	\$112.21
2019 \$11.77 2018 \$5.43 2015 \$0.18					2020	\$28.00
2018 \$5.43 2015 \$0.18					2019	\$11.77
2015 \$0.18						\$5.43
						\$0.10

\$0.05



District	Fund	Account	Description		Year	Period Revenue
LAKE C	REEK RU	RAL FIRE PROTECTION DIST				
	60-6039	LAKE CREEK RFPD				
		60-6039-27101	Revenue		2023	\$9,526.68
					2022	\$12.92
					2021	\$8.81
					2020	\$2.09
					2019	\$0.81
					2018	\$0.34
					2015	\$0.01
		60-6039-27102	Interest Revenue		2022	\$0.56
					2021	\$0.95
					2020	\$0.36
					2019	\$0.22
					2018	\$0.14
					2015	\$0.01
				Fund	d Total:	\$9,553.90
				Distric	t Total:	\$9,553.90
				Totals by Year:	2023	\$9,526.68
					2022	\$13.48
					2021	\$9.76
					2020	\$2.45
					2019	\$1.03
					2018	\$0.48
					2015	\$0.02



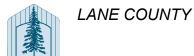
## Fund Revenue Distribution For Period

From 11-01-2023 To 11-03-2023

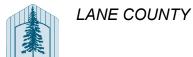
District	Fund	Account	Description	Year	Period Revenue
LANE FI	RE AUTH	IORITY			
	60-6030	LANE COUNTY FIRE DISTRICT #1			
		60-6030-27101	Revenue	2015	\$0.24
				2013	\$0.10
				2010	\$0.06
		60-6030-27102	Interest Revenue	2015	\$0.12
				2013	\$0.06
				2010	\$0.05
				Fund Total:	\$0.63
	60-6040	LANE FIRE AUTHORITY			
		60-6040-27101	Revenue	2023	\$432,644.90
				2022	\$596.11
				2021	\$361.55
				2020	\$82.15
				2019	\$31.65
				2018	\$13.56
				2015	\$0.17
				2013	\$0.07
				2010	\$0.04
		60-6040-27102	Interest Revenue	2022	\$25.95
				2021	\$37.82
				2020	\$14.37
				2019	\$8.82
				2018	\$5.61
				2015	\$0.09
				2013	\$0.04
				2010	\$0.04
				Fund Total:	\$433,822.94
				District Total:	\$433,823.57
				Totals by Year: 2023	\$432,644.90
				2022	\$622.06
				2021	\$399.37
				2020	\$96.52
				2019	\$40.47
				2018	\$19.17
				2015	\$0.62
				2013	\$0.27
				2010	\$0.19




District	Fund	Account	Description		Year	Period Revenue
LORANE	RURAL	FIRE PROTECTION DISTRICT				
	60-6042	2 LORANE RFPD				
		60-6042-27101	Revenue		2023	\$8,409.87
					2022	\$11.41
					2021	\$7.79
					2020	\$1.88
					2019	\$0.72
					2018	\$0.31
					2015	\$0.01
		60-6042-27102	Interest Revenue		2022	\$0.49
					2021	\$0.84
					2020	\$0.32
					2019	\$0.21
					2018	\$0.13
					2015	\$0.01
				Fund	Total:	\$8,433.99
				District	Total:	\$8,433.99
				Totals by Year:	2023	\$8,409.87
					2022	\$11.90
					2021	\$8.63
					2020	\$2.20
					2019	\$0.93
					2018	\$0.44
					2015	\$0.02



District Fund Account	Description	Year	Period Revenue
LOWELL RURAL FIRE PROTECTION DISTRICT			
60-6044 LOWELL RFPD			
60-6044-27101	Revenue	2023	\$42,164.15
		2022	\$55.17
		2021	\$37.81
		2020	\$8.63
		2019	\$3.31
		2018	\$1.40
		2015	\$0.04
		2013	\$0.02
		2010	\$0.01
60-6044-27102	Interest Revenue	2022	\$2.39
		2021	\$4.09
		2020	\$1.52
		2019	\$0.93
		2018	\$0.58
		2015	\$0.02
		2013	\$0.01
		2010	\$0.01
		Fund Total:	\$42,280.09
		District Total:	\$42,280.09
		Totals by Year: 2023	\$42,164.15
		2022	\$57.56
		2021	\$41.90
		2020	\$10.15
		2019	\$4.24
		2018	\$1.98
		2015	\$0.06
		2013	\$0.03
		2010	\$0.02




MAPLETON FIRE DEPARTMENT   60-6060   MAPLETON FIRE DISTRICT   60-6060-27101   Revenue   2023   \$6,876.03   \$2021   \$6.46   2022   \$9.51   2021   \$6.46   2020   \$1.58   2019   \$0.61   2018   \$0.27   2015   \$0.01   2016   \$0.01   2	District	Fund	Account	Description		Year	Period Revenue
60-6060-27101 Revenue 2023 \$6,876.03   2022 \$9.51   2021 \$6.46   2020 \$1.58   2019 \$0.61   2018 \$0.27   2015 \$0.01   2013 \$0.001   60-6060-27102 Interest Revenue 2022 \$0.41   2021 \$0.69   2020 \$0.26   2019 \$0.18   2021 \$0.69   2020 \$0.26   2019 \$0.18   2019 \$0.18   2019 \$0.18   2019 \$0.18   2019 \$0.18   2019 \$0.18   2015 \$0.01   2015 \$0.01   2015 \$0.01   2015 \$0.01   2015 \$0.01   2016 \$0.01   2017 \$0.00   2018 \$0.00   2020 \$0.26   2019 \$0.18   2019 \$0.18   2020 \$0.26    2020 \$0.26   2020 \$0.26   2020 \$0.26	MAPLET	ON FIRE	DEPARTMENT				
2022   \$9.51		60-6060	MAPLETON FIRE DISTRICT				
\$6,46			60-6060-27101	Revenue		2023	\$6,876.03
Company of the content of the cont						2022	\$9.51
2019   \$0.61   2018   \$0.27   2015   \$0.01   2013   \$0.01   \$0.6060-27102   Interest Revenue   2022   \$0.41   2021   \$0.69   \$0.26   \$0.20   \$0.20						2021	\$6.46
2018   \$0.27   2015   \$0.01   2013   \$0.01   2013   \$0.01   2013   \$0.01   \$0.05   \$0.01   \$0.05   \$0.01   \$0.05   \$						2020	\$1.58
Continue						2019	\$0.61
Section   Sect						2018	\$0.27
Interest Revenue   2022   \$0.41						2015	\$0.01
2021   \$0.69   2020   \$0.26   2019   \$0.18   2018   \$0.11   2015   \$0.01   \$6,896.14   \$						2013	\$0.01
2020   \$0.26   2019   \$0.18   2018   2011   2015   \$0.01       Fund Total:   \$6,896.14       District Total:   \$6,896.14       Totals by Year:   2023   \$6,876.03   2022   \$9.92   2021   \$7.15   2020   \$1.84   2019   \$0.79   2018   \$0.38   2015   \$0.02			60-6060-27102	Interest Revenue			
2019   \$0.18   2018   \$0.11   2015   \$0.01						2021	
2018   \$0.11   2015   \$0.01     \$6,896.14							
Totals by Year: 2023   \$6,896.14							
Fund Total: \$6,896.14  District Total: \$6,896.14  Totals by Year: 2023 \$6,876.03 2022 \$9.92 2021 \$7.15 2020 \$1.84 2019 \$0.79 2018 \$0.38 2015 \$0.02							
District Total:       \$6,896.14         Totals by Year:       2023       \$6,876.03         2022       \$9.92         2021       \$7.15         2020       \$1.84         2019       \$0.79         2018       \$0.38         2015       \$0.02						2015	\$0.01
Totals by Year: 2023 \$6,876.03 2022 \$9.92 2021 \$7.15 2020 \$1.84 2019 \$0.79 2018 \$0.38 2015 \$0.02					Fund	d Total:	\$6,896.14
2022 \$9.92 2021 \$7.15 2020 \$1.84 2019 \$0.79 2018 \$0.38 2015 \$0.02					Distric	t Total:	\$6,896.14
2021 \$7.15 2020 \$1.84 2019 \$0.79 2018 \$0.38 2015 \$0.02					Totals by Year:	2023	\$6,876.03
2020 \$1.84 2019 \$0.79 2018 \$0.38 2015 \$0.02						2022	\$9.92
2019 \$0.79 2018 \$0.38 2015 \$0.02						2021	\$7.15
2019 \$0.79 2018 \$0.38 2015 \$0.02						2020	\$1.84
2018 \$0.38 2015 \$0.02							
2015 \$0.02						2018	
						2013	\$0.01



District	Fund	Account	Description		Year	Period Revenue
MCKENZ	ZIE RURA	AL FIRE PROTECTION DISTRICT				
	60-6072	MCKENZIE RFPD				
		60-6072-27101	Revenue		2023	\$117,684.19
					2022	\$154.00
					2021	\$105.86
					2020	\$27.88
					2019	\$9.96
					2018	\$4.27
					2015	\$0.13
					2013	\$0.05
			_		2010	\$0.04
		60-6072-27102	Interest Revenue		2022	\$6.72
					2021	\$11.42
					2020	\$4.87
					2019	\$2.77
					2018	\$1.77
					2015 2013	\$0.07 \$0.03
					2013	\$0.03
					2010	φυ.υ3
				Fund	Total:	\$118,014.06
				District	Total:	\$118,014.06
				Totals by Year:	2023	\$117,684.19
					2022	\$160.72
					2021	\$117.28
					2020	\$32.75
					2019	\$12.73
					2018	\$6.04
					2015	\$0.20
					2013	\$0.08
					2010	\$0.07



District Fund Account Description Year Period I  MOHAWK VALLEY RURAL FIRE PROTECTION DIST  60-6045 MOHAWK VALLEY RFPD	Revenue
60-6045-27101 Revenue 2023 \$6	1,836.71
2022	\$85.77
2021	\$58.52
2020	\$14.00
2019	\$5.40
2018	\$2.29
2015	\$0.06
2013	\$0.02
2010	\$0.02
60-6045-27102 Interest Revenue 2022	\$3.73
2021	\$6.32
2020	\$2.45
2019	\$1.50
2018	\$0.94
2015	\$0.03
2013	\$0.01
2010	\$0.01
Fund Total: \$6	2,017.78
District Total: \$6	2,017.78
Totals by Year: 2023 \$6	1,836.71
2022	\$89.50
2021	\$64.84
2020	\$16.45
2019	\$6.90
2018	\$3.23
2015	\$0.09
2013	\$0.03
2010	\$0.03



District	Fund	Account	Description		Year	Period Revenue
MONRO	E RURA	L FIRE PROTECTION DISTRICT 5J				
	60-604	6 MONROE RFPD				
		60-6046-27101	Revenue		2023	\$2,251.15
					2022	\$3.12
					2021	\$2.15
					2020	\$0.49
					2019	\$0.20
					2018	\$0.09
		60-6046-27102	Interest Revenue		2022	\$0.14
					2021	\$0.22
					2020	\$0.08
					2019	\$0.06
					2018	\$0.03
				Fund	Total:	\$2,257.73
				District	Total:	\$2,257.73
				Totals by Year:	2023	\$2,251.15
					2022	\$3.26
					2021	\$2.37
					2020	\$0.57
					2019	\$0.26
					2018	\$0.12




## LANE COUNTY

District Fund	d Account	Description	Year	Period Revenue
OREGON DEF	PT. OF FORESTRY			
55-0	000 OREGON DEPT. OF FORESTRY			
	55-0000-27101	Revenue	2023	\$23,647.82
			2022	\$27.19
			2021	\$20.68
			2020	\$4.96
			2019	\$1.85
			2018	\$0.83
			2015	\$0.02
			2013	\$0.01
			2010	\$0.01
	55-0000-27102	Interest Revenue	2022	\$1.19
			2021	\$2.23
			2020	\$0.85
			2019	\$0.52
			2018	\$0.35
			2015	\$0.01
			2013	\$0.01
			Fund Total:	\$23,708.53
55-0		Davierius	2002	¢00 500 00
	55-0001-27101	Revenue	2023	\$22,533.82
			2022	\$31.23
			2021	\$22.26
			2020	\$5.77
			2019	\$2.28
			2018	\$1.01
			2015	\$0.02
			2013	\$0.01
	55 0004 07400	later and Davis	2010	\$0.01
	55-0001-27102	Interest Revenue	2022	\$1.36
			2021	\$2.40
			2020	\$1.00
			2019	\$0.63
			2018	\$0.42
			2015	\$0.01
			2013 2010	\$0.01 \$0.01
			Fund Total:	\$22,602.25
55-0	002 OREGON DEPT. OF FORESTRY			, ,,,,,,,,,,,,,,,,,,,,,,,,,,,,,,,,,,,,,
	55-0002-27101	Revenue	2023	\$40,787.55
			2022	\$51.92
			2021	\$35.34
			2020	\$8.12
			2019	\$3.17
			2018	\$1.22
			2015	\$0.04
			2013	\$0.02
			2010	\$0.01
	55-0002-27102	Interest Revenue	2022	\$2.25
	· · · · · · · · · · · · · · · · · · ·		2021	\$3.81
			2020	\$1.42
			2019	\$0.88
			2018	\$0.50
			20.0	Ψ0.00



District	Fund	Account	Description	Year	Period Revenue
		55-0002-27102	Interest Revenue	2015	\$0.02
				2013	\$0.01
				2010	\$0.01
				Fund Total:	\$40,896.29
	55-0003	OREGON DEPT. OF FORES	STRY		
		55-0003-27101	Revenue	2023	\$42,537.87
				2022	\$59.70
				2021	\$42.39
				2020	\$10.47
				2019	\$4.12
				2018	\$1.61
				2015	\$0.05
				2013	\$0.02
				2010	\$0.02
		55-0003-27102	Interest Revenue	2022	\$2.59
				2021	\$4.58
				2020	\$1.83
				2019	\$1.15
				2018	\$0.67
				2015	\$0.03
				2013	\$0.01
				2010	\$0.01
				Fund Total:	\$42,667.12
				District Total:	\$129,874.19
				Totals by Year: 2023	\$129,507.06
				2022	\$177.43
				2021	\$133.69
				2020	\$34.42
				2019	\$14.60
				2018	\$6.61
				2015	\$0.20
				2013	\$0.10
				2010	\$0.08




OREGON	_		110111 11 01 2020 10 11 00 2020		
District	Fund	Account	Description	Yea	r Period Revenue
PLEASA	NT HILL	RURAL FIRE PROTECTION DIST			
	60-6048	B PLEASANT HILL RFPD			
		60-6048-27101	Revenue	202	3 \$32,301.39
				202	
				202	1 \$29.52
				202	0 \$7.08
				201	9 \$2.68
				201	8 \$1.15
				201	•
				201	3 \$0.01
				201	
		60-6048-27102	Interest Revenue	202	2 \$1.90
				202	·
				202	
				201	
				201	
				201	
				201	
				201	0 \$0.01
				Fund Tota	al: \$32,393.12
				District Tota	\$32,393.12
				Totals by Year: 202	3 \$32,301.39
				202	2 \$45.55
				202	1 \$32.70
				202	0 \$8.32
				201	
				201	
				201	
				201	
				20.	- Ψ0.02

\$0.02



District	Fund	Account	Description		Year	Period Revenue
SANTA (	CLARA R	URAL FIRE PROTECTION DIST				
	60-6052	SANTA CLARA RFPD				
		60-6052-27101	Revenue		2023	\$80,862.62
					2022	\$111.48
					2021	\$76.56
					2020	\$18.52
					2019	\$7.15
					2018	\$3.07
					2015	\$0.10
					2013	\$0.04
					2010	\$0.03
		60-6052-27102	Interest Revenue		2022	\$4.84
					2021	\$8.26
					2020	\$3.24
					2019	\$1.99
					2018	\$1.27
					2015	\$0.05
					2013	\$0.03
					2010	\$0.02
				Fund	d Total:	\$81,099.27
				Distric	t Total:	\$81,099.27
				Totals by Year:	2023	\$80,862.62
					2022	\$116.32
					2021	\$84.82
					2020	\$21.76
					2019	\$9.14
					2018	\$4.34
					2015	\$0.15
					2013	\$0.07
					2010	\$0.05

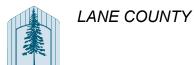


OREGON	`		011 11 01 2020 10 11 00 2020			
District	Fund	Account	Description		Year	Period Revenue
SIUSLA	W VALLE	Y FIRE & RESCUE				
	60-6056	SIUSLAW VALLEY FIRE & RESCUE				
		60-6056-27101	Revenue		2023	\$210,583.31
					2022	\$287.14
					2021	\$197.63
					2020	\$47.07
					2019	\$18.10
					2018	\$5.69
					2015	\$0.17
					2013	\$0.06
					2010	\$0.03
		60-6056-27102	Interest Revenue		2022	\$12.50
					2021	\$21.33
					2020	\$8.24
					2019	\$5.05
					2018	\$2.36 \$0.09
					2015 2013	\$0.09
					2013	\$0.04
					2010	φ0.03
				Fund	d Total:	\$211,188.84
				Distric	t Total:	\$211,188.84
				Totals by Year:	2023	\$210,583.31
					2022	\$299.64
					2021	\$218.96
					2020	\$55.31
					2019	\$23.15
					2018	\$8.05
					2015	\$0.26
					2013	\$0.10

\$0.06



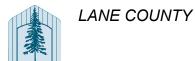
OREGON	-		FIGHT 11-01-2023 10 11-03-202			
District	Fund	Account	Description		Year	Period Revenue
SOUTH	LANE CO	UNTY FIRE & RESCUE				
	60-6065	SOUTH LANE COUNTY FIRE & RE	SCUE			
		60-6065-27101	Revenue		2023	\$242,195.49
					2022	\$331.64
					2021	\$225.10
					2020	\$63.52
					2019	\$24.30
					2018	\$10.50
					2015	\$0.27
					2013	\$0.11
					2010	\$0.05
		60-6065-27102	Interest Revenue		2022	\$14.44
					2021	\$24.29
					2020	\$11.10
					2019	\$6.78
					2018	\$4.35
					2015	\$0.13
					2013	\$0.07
					2010	\$0.04
				Fund	l Total:	\$242,912.18
				Distric	t Total:	\$242,912.18
				Totals by Year:	2023	\$242,195.49
					2022	\$346.08
					2021	\$249.39
					2020	\$74.62
					2019	\$31.08
					2018	\$14.85
					2015	\$0.40
					2013	\$0.18
					2010	\$0.09



District	Fund	Account	Description		Year	Period Revenue
SWISSH	OME DE 60-6068	ADWOOD RURAL FIRE PROTECTION 3 SWISSHOME DEADWOOD RFPD				
		60-6068-27101	Revenue		2023	\$5,956.83
					2022	\$8.22
					2021	\$5.58
					2020	\$1.34
					2019	\$0.52
					2018	\$0.17
					2015	\$0.01
		60-6068-27102	Interest Revenue		2022	\$0.36
					2021	\$0.61
					2020	\$0.23
					2019	\$0.15
					2018	\$0.08
				Fund	Total:	\$5,974.10
				District	Total:	\$5,974.10
			Tota	ls by Year:	2023	\$5,956.83
					2022	\$8.58
					2021	\$6.19
					2020	\$1.57
					2019	\$0.67
					2018	\$0.25
					2015	\$0.01



District	Fund	Account	Description		Year	Period Revenue
UPPER I	MCKENZI	E RURAL FIRE PROTECTION DIS				_
	60-6075	UPPER MCKENZIE RFPD				
		60-6075-27101	Revenue		2023	\$17,564.17
					2022	\$22.75
					2021	\$15.34
					2020	\$4.32
					2019	\$1.61
					2018	\$0.69
					2015	\$0.02
					2013	\$0.01
		60-6075-27102	Interest Revenue		2022	\$1.00
					2021	\$1.66
					2020	\$0.75
					2019	\$0.45
					2018	\$0.28
					2015	\$0.01
					2013	\$0.01
				Fund	d Total:	\$17,613.07
				Distric	t Total:	\$17,613.07
				Totals by Year:	2023	\$17,564.17
					2022	\$23.75
					2021	\$17.00
					2020	\$5.07
					2019	\$2.06
					2018	\$0.97
					2015	\$0.03
					2013	\$0.02



District	Fund	Account	Description		Year	Period Revenue
WILLAK	ENZIE RI	JRAL FIRE PROTECTION DIST				
	60-6080	WILLAKENZIE RFPD				
		60-6080-27101	Revenue		2023	\$44,662.62
					2022	\$60.14
					2021	\$40.79
					2020	\$10.13
					2019	\$3.90
					2018	\$1.67
					2015	\$0.05
					2013	\$0.02
			_		2010	\$0.02
		60-6080-27102	Interest Revenue		2022	\$2.61
					2021	\$4.40
					2020	\$1.77
					2019	\$1.08
					2018	\$0.69 \$0.03
					2015 2013	\$0.03 \$0.01
					2013	\$0.01 \$0.01
					2010	φυ.υ ι
				Fund	Total:	\$44,789.94
				District	Total:	\$44,789.94
				Totals by Year:	2023	\$44,662.62
					2022	\$62.75
					2021	\$45.19
					2020	\$11.90
					2019	\$4.98
					2018	\$2.36
					2015	\$0.08
					2013	\$0.03
					2010	\$0.03



OREGON	_		1101111110120201011002020		
District	Fund	Account	Description	Year	Period Revenue
ZUMWA	LT RURA	L FIRE PROTECTION DISTRICT			
	60-6084	ZUMWALT RFPD			
		60-6084-27101	Revenue	2023	\$24,328.22
				2022	\$33.53
				2021	\$23.41
				2020	\$5.52
				2019	\$2.13
				2018	\$0.94
				2015	\$0.03
				2013	\$0.01
				2010	\$0.01
		60-6084-27102	Interest Revenue	2022	\$1.46
				2021	\$2.53
				2020	\$0.97
				2019	\$0.59
				2018	\$0.39
				2015	\$0.01
				2013	\$0.01
				2010	\$0.01
				Fund Total:	\$24,399.77
				District Total:	\$24,399.77
				Totals by Year: 2023	\$24,328.22
				2022	\$34.99
				2021	\$25.94
				2020	\$6.49
				2019	\$2.72
				2018	\$1.33
				2015	\$0.04
				2013	\$0.02
				2010	Ψ0.02

\$0.02



OREGON	7		0111110120201011002020			
District	Fund	Account	Description		Year	Period Revenue
FERN R	IDGE LIB	RARY DISTRICT				
	69-6925	FERN RIDGE LIBRARY DISTRICT				
		69-6925-27101	Revenue		2023	\$55,616.68
					2022	\$75.75
					2021	\$51.31
					2020	\$12.18
					2019	\$4.65
					2018	\$1.98
					2015	\$0.05
					2013	\$0.02
					2010	\$0.01
		69-6925-27102	Interest Revenue		2022	\$3.29
					2021	\$5.54
					2020	\$2.13
					2019 2018	\$1.30
					2016	\$0.82 \$0.03
					2013	\$0.03 \$0.01
					2013	\$0.01 \$0.01
					2010	φ0.01
				Fund	d Total:	\$55,775.76
				Distric	t Total:	\$55,775.76
				Totals by Year:	2023	\$55,616.68
					2022	\$79.04
					2021	\$56.85
					2020	\$14.31
					2019	\$5.95
					2018	\$2.80
					2015	\$0.08
					2013	\$0.03

\$0.02



OREGON	`		110111 11 01 2020 10 11 00 202		
District	Fund	Account	Description	Year	Period Revenue
LANE LI	BRARY I	DISTRICT			
	69-6950	LANE LIBRARY DISTRICT			
		69-6950-27101	Revenue	2023	\$33,475.68
				2022	\$45.96
				2021	\$31.35
				2020	\$7.52
				2019	\$2.90
				2018	\$1.23
				2015	\$0.04
				2013	\$0.02
				2010	\$0.01
		69-6950-27102	Interest Revenue	2022	\$2.00
				2021	\$3.39
				2020	\$1.32
				2019	\$0.80
				2018	\$0.52
				2015	\$0.02
				2013	\$0.01
				2010	\$0.01
				Fund Total:	\$33,572.78
				District Total:	\$33,572.78
				Totals by Year: 2023	\$33,475.68
				2022	\$47.96
				2021	\$34.74
				2020	\$8.84
				2019	\$3.70
				2018	\$1.75
				2015	\$0.06
				2013	\$0.03
				2010	ψ0.00

\$0.02



# Fund Revenue Distribution For Period

From 11-01-2023 To 11-03-2023

OREGON	4		11011111-01-2020 10 11-00-202			
District	Fund	Account	Description	Ye	ear	Period Revenue
SIUSLAV	V PUBLIC	C LIBRARY DISTRICT				
	69-6975	SIUSLAW PUBLIC LIBRARY DIS	TRICT			
		69-6975-27101	Revenue	20	)23	\$77,875.43
				20	)22	\$106.94
				20	)21	\$73.19
				20	)20	\$17.45
				20	)19	\$6.71
				20	)18	\$2.85
					)15	\$0.09
					)13	\$0.04
					010	\$0.03
		69-6975-27102	Interest Revenue		)22	\$4.65
				20		\$7.89
					020	\$3.05
					)19	\$1.87
					)18	\$1.18
					)15	\$0.04
					)13	\$0.02
				20	)10	\$0.02
				Fund To	otal:	\$78,101.45
				District To	otal:	\$78,101.45
				Totals by Year: 20	)23	\$77,875.43
				20	)22	\$111.59
				20	)21	\$81.08
				20	020	\$20.50
					)19	\$8.58
				20	)18	\$4.03
					)15	\$0.13
					)13	\$0.06
					)10	\$0.05




OREGON				<del>-</del> 		
District	Fund	Account	Description		Year	Period Revenue
RIVER F	ROAD PA	RK & RECREATION DISTRICT				
	70-7010	RIVER ROAD PARK & RECREATI	ON DISTRICT			
		70-7010-27101	Revenue		2023	\$146,824.48
					2022	\$203.02
					2021	\$139.64
					2020	\$33.76
					2019	\$13.02
					2018	\$5.61
					2015	\$0.17
					2013	\$0.08
					2010	\$0.05
		70-7010-27102	Interest Revenue		2022	\$8.85
					2021	\$15.08
					2020	\$5.90
					2019	\$3.62
					2018	\$2.33
					2015	\$0.09
					2013	\$0.05
					2010	\$0.04
				Fund	l Total:	\$147,255.79
				District	Total:	\$147,255.79
				Totals by Year:	2023	\$146,824.48
					2022	\$211.87
					2021	\$154.72
					2020	\$39.66
					2019	\$16.64
					2018	\$7.94
					2015	\$0.26
					2013	\$0.13
				1		40

\$0.09



OREGON	`		110111 11-01-2023 10 11-03-202			
District	Fund	Account	Description		Year	Period Revenue
WILLAM	ALANE P	ARK & RECREATION DISTRICT				
	70-7020	WILLAMALANE PARK & RECRE	ATION DISTRICT			
		70-7020-27101	Revenue		2023	\$846,382.44
					2022	\$1,176.26
					2021	\$802.88
					2020	\$194.95
					2019	\$76.73
					2018	\$33.17
					2015	\$1.04
					2013	\$0.47
					2010	\$0.25
		70-7020-27102	Interest Revenue		2022	\$51.21
					2021	\$86.66
					2020	\$34.07
					2019	\$21.38
					2018	\$13.74
					2015	\$0.52
					2013	\$0.29
					2010	\$0.21
				Fund	l Total:	\$848,876.27
				Distric	t Total:	\$848,876.27
				Totals by Year:	2023	\$846,382.44
					2022	\$1,227.47
					2021	\$889.54
					2020	\$229.02
					2019	\$98.11
					2018	\$46.91
					2015	\$1.56
					2013	\$0.76
					2010	\$0.46
					_0.0	<del>+3.10</del>



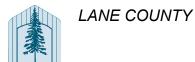
District	Fund	Account	Description	Y	ear/	Period Revenue
ALSEA	SCHOOL	DISTRICT 7J				
	45-4114	4 ALSEA SCHOOL DISTRICT 7J				
		45-4114-27101	Revenue	2	2023	\$971.67
				2	2022	\$1.30
				2	2021	\$0.95
				2	2020	\$0.17
				2	2019	\$0.06
				2	2018	\$0.03
		45-4114-27102	Interest Revenue	2	2022	\$0.10
				2	2021	\$0.17
				2	2020	\$0.05
				2	2019	\$0.02
				2	2018	\$0.01
				Fund T	otal:	\$974.53
				District T	otal:	\$974.53
				Totals by Year: 2	2023	\$971.67
				2	2022	\$1.40
				2	2021	\$1.12
				2	2020	\$0.22
				2	2019	\$0.08
				2	2018	\$0.04



# Fund Revenue Distribution For Period

From 11-01-2023 To 11-03-2023

District	Fund	Account	Description	Year	Period Revenue
BETHEL	. ѕсноо	L DISTRICT 52			
	45-4052	BETHEL SCHOOL DISTRICT 52			
		45-4052-27101	Revenue	2023	\$1,266,006.15
				2022	\$1,748.34
				2021	\$1,183.43
				2020	\$285.23
				2019	\$109.88
				2018	\$46.77
				2015	\$1.87
				2013	\$0.76
				2010	\$0.51
		45-4052-27102	Interest Revenue	2022	\$123.85
				2021	\$207.79
				2020	\$80.73
				2019	\$44.83
				2018	\$26.22
				2015	\$1.50
				2013	\$0.77
				2010	\$0.69
				Fund Total:	\$1,269,869.32
	47-4521	BETHEL SCHOOL DISTRICT 52 BON	D		
		47-4521-27101	Revenue	2023	\$432,496.99
				2022	\$599.42
				2021	\$421.79
				2020	\$104.54
				2019	\$34.32
				2018	\$14.48
		47-4521-27102	Interest Revenue	2022	\$42.45
				2021	\$74.05
				2020	\$29.59
				2019	\$14.00
				2018	\$8.12
				Fund Total:	\$433,839.75
				District Total:	\$1,703,709.07
				Totals by Year: 2023	\$1,698,503.14
				2022	\$2,514.06
				2021	\$1,887.06
				2020	\$500.09
				2019	\$203.03
				2018	\$95.59
				2015	\$3.37
				2013	\$1.53
				2010	\$1.20



District	Fund	Account	Description		Year	Period Revenue
BLACHL	У ВСНО	OL DISTRICT 90				
	45-4090	BLACHLY SCHOOL DISTRICT				
		45-4090-27101	Revenue		2023	\$24,648.50
					2022	\$33.85
					2021	\$22.95
					2020	\$5.37
					2019	\$2.08
					2018	\$0.87
					2015	\$0.03
					2013	\$0.01
					2010	\$0.01
		45-4090-27102	Interest Revenue		2022	\$2.39
					2021	\$4.03
					2020	\$1.52
					2019	\$0.84
					2018	\$0.49
					2015	\$0.02
					2013	\$0.01
					2010	\$0.01
				Fund	d Total:	\$24,722.98
				Distric	t Total:	\$24,722.98
				Totals by Year:	2023	\$24,648.50
					2022	\$36.24
					2021	\$26.98
					2020	\$6.89
					2019	\$2.92
					2018	\$1.36
					2015	\$0.05
					2013	\$0.02
					2010	\$0.02



District	Fund	Account	Description		Year	Period Revenue
CRESWE	ELL SCH	OOL DISTRICT 40				
	45-4040	CRESWELL SCHOOL DISTRICT 40				
		45-4040-27101	Revenue		2023	\$373,272.63
					2022	\$513.53
					2021	\$344.99
					2020	\$83.27
					2019	\$33.22
					2018	\$14.64
					2015	\$0.51
					2013	\$0.21
					2010	\$0.14
		45-4040-27102	Interest Revenue		2022	\$36.37
					2021	\$60.57
					2020	\$23.57
					2019	\$13.56
					2018 2015	\$8.22 \$0.41
					2013	\$0.41
					2010	\$0.22
					2010	ψ0.19
				Fund	l Total:	\$374,406.25
				Distric	t Total:	\$374,406.25
				Totals by Year:	2023	\$373,272.63
					2022	\$549.90
					2021	\$405.56
					2020	\$106.84
					2019	\$46.78
					2018	\$22.86
					2015	\$0.92
					2013	\$0.43
					2010	\$0.33



OREGON	_		110111 11 01 2020 10 11 00 2020			
District	Fund	Account	Description	Y	/ear	Period Revenue
CROW-A	APPLEGA	ATE-LORANE SCHOOL DISTRICT 66				
	45-4066	CROW-APPLEGATE-LORANE SCH	OOL DISTRICT 66			
		45-4066-27101	Revenue	2	2023	\$141,792.65
				2	2022	\$196.23
				2	2021	\$131.70
				2	2020	\$30.88
				2	2019	\$11.61
				2	2018	\$4.93
					2015	\$0.12
				2	2013	\$0.05
				2	2010	\$0.04
		45-4066-27102	Interest Revenue	2	2022	\$13.90
				2	2021	\$23.13
				2	2020	\$8.74
					2019	\$4.74
					2018	\$2.76
					2015	\$0.10
				2	2013	\$0.05
				2	2010	\$0.05
				Fund T	otal:	\$142,221.68
				District T	otal:	\$142,221.68
				Totals by Year: 2	2023	\$141,792.65
				2	2022	\$210.13
				2	2021	\$154.83
				2	2020	\$39.62
				2	2019	\$16.35
					2018	\$7.69
					2015	\$0.22
					2013	\$0.10
						ψ0.10

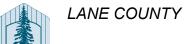
\$0.09



District	Fund	Account	Description		Year	Period Revenue
EUGENE	SCHOOL	L DISTRICT 4J				
	45-4004	<b>EUGENE SCHOOL DISTRICT 4J</b>				
		45-4004-27101	Revenue		2023	\$9,957,168.49
					2022	\$13,692.61
					2021	\$8,443.39
					2020	\$2,186.17
					2019	\$835.40
					2018	\$327.46
					2015	\$9.70
					2013	\$3.89
					2010	\$2.59
		45-4004-27102	Interest Revenue		2022	\$969.85
					2021	\$1,482.51
					2020	\$618.75
					2019 2018	\$340.86
					2016	\$183.62 \$7.80
					2013	\$3.93
					2010	\$3.50
				Fund	d Total:	\$9,986,280.52
				Distric	t Total:	\$9,986,280.52
				Totals by Year:	2023	\$9,957,168.49
					2022	\$14,662.46
					2021	\$9,925.90
					2020	\$2,804.92
					2019	\$1,176.26
					2018	\$511.08
					2015	\$17.50
					2013	\$7.82
					2010	\$6.09



District	Fund	Account	Description		Year	Period Revenue
FERN RI	IDGE SCI	HOOL DISTRICT 28J				
	45-4028	FERN RIDGE SCHOOL DISTRICT 28J				
		45-4028-27101	Revenue		2023	\$522,596.13
					2022	\$714.84
					2021	\$457.76
					2020	\$111.50
					2019	\$43.77
					2018	\$18.55
					2015	\$0.57
					2013	\$0.23
					2010	\$0.15
		45-4028-27102	Interest Revenue		2022	\$50.64
					2021	\$80.38
					2020	\$31.56
					2019	\$17.87
					2018	\$10.40
					2015	\$0.46
					2013	\$0.24
					2010	\$0.21
				Fund	Total:	\$524,135.26
				District	Total:	\$524,135.26
				Totals by Year:	2023	\$522,596.13
					2022	\$765.48
					2021	\$538.14
					2020	\$143.06
					2019	\$61.64
					2018	\$28.95
					2015	\$1.03
					2013	\$0.47
					2010	\$0.36



District	Fund	Account	Description		Year	Period Revenue
HARRIS	BURG SO	CHOOL DISTRICT 7				
	45-4155	HARRISBURG SCHOOL DISTRICT				
		45-4155-27101	Revenue		2023	\$13,771.68
					2022	\$19.24
					2021	\$13.21
					2020	\$3.17
					2019	\$1.22
					2018	\$0.67
					2015	\$0.02
					2013	\$0.01
					2010	\$0.01
		45-4155-27102	Interest Revenue		2022	\$1.37
					2021	\$2.32
					2020	\$0.90
					2019	\$0.50
					2018	\$0.38
					2015	\$0.02
					2013	\$0.01
					2010	\$0.01
	47-4111	HARRIERURG CCHOOL DISTRICT		Fund	l Total:	\$13,814.74
	47-4111	HARRISBURG SCHOOL DISTRICT 47-4111-27101	Revenue		2023	\$4,384.75
					2022	\$6.30
					2021	\$4.51
					2020	\$1.08
					2019	\$0.46
		47-4111-27102	Interest Revenue		2022	\$0.45
					2021	\$0.80
					2020	\$0.31
					2019	\$0.19
				Fund	d Total:	\$4,398.85
				Distric	t Total:	\$18,213.59
				Totals by Year:	2023	\$18,156.43
					2022	\$27.36
					2021	\$20.84
					2020	\$5.46
					2019	\$2.37
					2018	\$1.05
					2015	\$0.04
					2013	\$0.04
					2010	\$0.02



OREGON	_		11011111-01-2023 10 11-03-2023			
District	Fund	Account	Description		Year	Period Revenue
JUNCTIO	ON CITY	SCHOOL DISTRICT 69				
	45-4069	JUNCTION CITY SCHO	OOL DISTRICT 69			
		45-4069-27101	Revenue		2023	\$579,773.33
					2022	\$746.95
					2021	\$526.29
					2020	\$123.87
					2019	\$47.89
					2018	\$20.26
					2015	\$0.46
					2013	\$0.18
					2010	\$0.12
		45-4069-27102	Interest Revenue		2022	\$52.91
					2021	\$92.41
					2020	\$35.06
					2019	\$19.54
					2018 2015	\$11.36 \$0.37
					2013	\$0.37 \$0.19
					2013	\$0.19
					-	
				Fund	Total:	\$581,451.35
				District	Total:	\$581,451.35
				Totals by Year:	2023	\$579,773.33
					2022	\$799.86
					2021	\$618.70
					2020	\$158.93
					2019	\$67.43
					2018	\$31.62
					2015	\$0.83
					2013	\$0.37
					2010	\$0.28



OREGON	_		110111 11 01 2020 10 11 00 2020		
District	Fund	Account	Description	Year	Period Revenue
LANE C	OMMUNI	TY COLLEGE			
	48-4180	LANE COMMUNITY COLLEGE			
		48-4180-27101	Revenue	2023	\$2,473,948.40
				2022	\$3,390.78
				2021	\$2,320.08
				2020	\$559.87
				2019	\$187.39
				2018	\$80.35
				2015	\$2.39
				2013	\$1.04
				2010	\$0.68
		48-4180-27102	Interest Revenue	2022	\$240.18
				2021	\$407.36
				2020	\$158.45
				2019	\$76.46
				2018	\$45.06
				2015	\$1.92
				2013	\$1.05
				2010	\$0.93
				Fund Total:	\$2,481,422.39
				District Total:	\$2,481,422.39
				Totals by Year: 2023	\$2,473,948.40
				2022	\$3,630.96
				2021	\$2,727.44
				2020	\$718.32
				2019	\$263.85
				2018	\$125.41
				2015	\$4.31
				2013	\$2.09
				2010	Ψ2.03

\$1.61



District	Fund Account	Description	Yea	r Period Revenue
LANE EC	UCATION SERVICE DI	TRICT		
	05-0000 LANE EDUC	ATION SERVICE DISTRICT		
	05-0000-2710	Revenue	202	3 \$576,329.32
			202	
			202	
			202	
			201	
			201	· ·
			201	
			201	
			201	
	05-0000-2710	Interest Revenue	202	
			202	· ·
			202	· ·
			201:	
			201 201	
			201:	
			201	
			Fund Tota	al: \$578,075.62
			District Tota	<b>al:</b> \$578,075.62
			Totals by Year: 202	3 \$576,329.32
			202	2 \$845.87
			202	1 \$630.83
			202	0 \$165.04
			201	9 \$69.55
			201	
			201:	
			201:	
			201	



OREGON	`		11011 11 01 2020 10 11 00 2020	·		
District	Fund	Account	Description		Year	Period Revenue
LINCOL	N COUNT	Y SCHOOL DISTRICT 143				
	45-4143	LINCOLN COUNTY SCHOOL DISTR	RICT			
		45-4143-27101	Revenue		2023	\$18,818.90
					2022	\$25.79
					2021	\$17.88
					2020	\$4.38
					2019	\$1.62
					2018	\$0.71
					2015	\$0.02
					2013	\$0.01
					2010	\$0.01
		45-4143-27102	Interest Revenue		2022	\$1.82
					2021	\$3.13
					2020	\$1.25
					2019	\$0.66
					2018	\$0.40
					2015	\$0.02
					2013	\$0.01
					2010	\$0.01
				Fund	l Total:	\$18,876.62
				District	t Total:	\$18,876.62
				Totals by Year:	2023	\$18,818.90
					2022	\$27.61
					2021	\$21.01
					2020	\$5.63
					2019	\$2.28
					2018	\$1.11
					2015	\$0.04
					2013	\$0.02
					_0.0	Ψ0.02

\$0.02



District	Fund	Account	Description	Year	Period Revenue
LINN-BE	NTON-LI	NCOLN ESD			
	45-4170	LINN-BENTON-LINCOLN ESD			
		45-4170-27101	Revenue	2023	\$2,294.30
				2022	\$3.17
				2021	\$2.17
				2020	\$0.51
				2019	\$0.20
				2018	\$0.09
		45-4170-27102	Interest Revenue	2022	\$0.22
				2021	\$0.39
				2020	\$0.15
				2019	\$0.07
				2018	\$0.05
				Fund Total:	\$2,301.32
				District Total:	\$2,301.32
			Totals i	by Year: 2023	\$2,294.30
				2022	\$3.39
				2021	\$2.56
				2020	\$0.66
				2019	\$0.27
				2018	\$0.14



District	Fund	Account	Description		Year	Period Revenue
		L DISTRICT 71	<b></b>			
LOWELL	45-4071					
	45-4071	45-4071-27101	Revenue		2023	\$118,481.50
		43-4071-27101	Revenue		2023	\$161.96
					2021	\$110.12
					2020	\$25.34
					2019	\$9.74
					2018	\$4.12
					2015	\$0.10
					2013	\$0.04
					2010	\$0.03
		45-4071-27102	Interest Revenue		2022	\$11.48
					2021	\$19.33
					2020	\$7.17
					2019	\$3.96
					2018	\$2.31
					2015	\$0.08
					2013	\$0.04
					2010	\$0.04
				Fund	d Total:	\$118,837.36
				Distric	t Total:	\$118,837.36
				Totals by Year:	2023	\$118,481.50
					2022	\$173.44
					2021	\$129.45
					2020	\$32.51
					2019	\$13.70
					2018	\$6.43
					2015	\$0.18
					2013	\$0.08
					2010	\$0.07



MAPLETON SCHOOL DISTRICT 32  45-4032	OREGON			011 11 01 2020 10 11 00 2020			
45-4032-27101 Revenue 2023 \$67,602.77  45-4032-27101 Revenue 2022 \$92.57  2021 \$62.44  2020 \$14.92  2019 \$5.83  2018 \$2.44  2015 \$0.00  2010 \$0.00  45-4032-27102 Interest Revenue 2022 \$6.55  2021 \$10.96  2020 \$4.22  2010 \$0.00  2010 \$0.00  2010 \$0.00  2011 \$10.96  2020 \$4.22  2021 \$10.96  2020 \$4.22  2021 \$10.96  2020 \$4.22  2021 \$10.96  2020 \$4.22  2021 \$0.00  45-4032-27102 Interest Revenue 2022 \$6.56  2021 \$10.96  2020 \$4.22  2021 \$0.00  50.00	District	Fund	Account	Description	Y	'ear	Period Revenue
A5-4032-27101   Revenue   2023   \$67,602.73	MAPLET	ON SCH	OOL DISTRICT 32				
2022   \$92.57		45-4032	MAPLETON SCHOOL DISTRICT 32				
2021   \$62.46			45-4032-27101	Revenue	20	023	\$67,602.73
1.4.92					20	022	\$92.57
Second					20	021	\$62.48
2018   \$2.46   2015   \$0.06   2013   \$0.02   2010   \$0.02   \$0.05   \$0.06   \$0.05   \$0.06   \$0.05					20	020	\$14.92
2015   \$0.06   \$0.02   \$0.05   \$0.06   \$0.05   \$0.06   \$0.05					20	019	\$5.82
2013   \$0.02					20	018	\$2.46
Solid   Soli							\$0.06
A5-4032-27102   Interest Revenue   2022   \$6.56					20	013	\$0.02
2021   \$10.96							\$0.02
2020   \$4.22     2019   \$2.37     2018   \$1.38     2015   \$0.06     2013   \$0.02     2010   \$0.02     Fund Total: \$67,806.66     District Total: \$67,806.66     Totals by Year: 2023   \$67,602.73     2022   \$99.13     2024   \$73.44     2020   \$19.14     2019   \$8.15     2018   \$3.84     2015   \$0.11     \$0.02     \$			45-4032-27102	Interest Revenue	20	022	
2019   \$2.37							
2018   \$1.38   \$0.05							
2015   \$0.00							
2013   \$0.02							
Totals by Year: 2023   \$67,806.66							
Fund Total: \$67,806.66  District Total: \$67,806.66  Totals by Year: 2023 \$67,602.73 2022 \$99.13 2021 \$73.44 2020 \$19.14 2019 \$8.19 2018 \$3.84 2015 \$0.11							
District Total:       \$67,806.66         Totals by Year:       2023       \$67,602.73         2022       \$99.13         2021       \$73.44         2020       \$19.14         2019       \$8.19         2018       \$3.84         2015       \$0.11					20	010	\$0.02
Totals by Year: 2023 \$67,602.73 2022 \$99.13 2021 \$73.44 2020 \$19.14 2019 \$8.19 2018 \$3.84 2015 \$0.11					Fund To	otal:	\$67,806.66
2022 \$99.13 2021 \$73.44 2020 \$19.14 2019 \$8.19 2018 \$3.84 2015 \$0.11					District To	otal:	\$67,806.66
2021 \$73.44 2020 \$19.14 2019 \$8.19 2018 \$3.84 2015 \$0.11					Totals by Year: 20	023	\$67,602.73
2020 \$19.14 2019 \$8.19 2018 \$3.84 2015 \$0.11					20	022	\$99.13
2019 \$8.19 2018 \$3.84 2015 \$0.11					20	021	\$73.44
2019 \$8.19 2018 \$3.84 2015 \$0.11					20	020	\$19.14
2018 \$3.8 <sup>4</sup> 2015 \$0.11					20	019	
2015 \$0.11							
							\$0.04

\$0.04

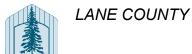


District	Fund	Account	Description		Year	Period Revenue
MARCOL	_A SCHO	OL DISTRICT 79J				
	45-4079	MARCOLA SCHOOL DISTRICT 79J				
		45-4079-27101	Revenue		2023	\$97,328.82
					2022	\$135.95
					2021	\$92.99
					2020	\$22.32
					2019	\$8.59
					2018	\$3.64
					2015	\$0.11
					2013	\$0.03
					2010	\$0.02
		45-4079-27102	Interest Revenue		2022	\$9.62
					2021	\$16.32
					2020	\$6.32
					2019	\$3.51
					2018	\$2.04
					2015	\$0.09
					2013	\$0.03
					2010	\$0.03
				Fund	d Total:	\$97,630.43
				Distric	t Total:	\$97,630.43
				Totals by Year:	2023	\$97,328.82
					2022	\$145.57
					2021	\$109.31
					2020	\$28.64
					2019	\$12.10
					2018	\$5.68
					2015	\$0.20
					2013	\$0.06
					2010	\$0.05



OREGON			0111 11 01 2020 10 11 00 2020			
District	Fund	Account	Description		Year	Period Revenue
MCKEN	ZIE SCHO	OOL DISTRICT 68				
	45-4068	MCKENZIE SCHOOL DISTRICT 68				
		45-4068-27101	Revenue		2023	\$132,249.17
					2022	\$173.06
					2021	\$114.70
					2020	\$31.87
					2019	\$12.25
					2018	\$5.26
					2015	\$0.23
					2013	\$0.10
					2010	\$0.06
		45-4068-27102	Interest Revenue		2022	\$12.25
					2021	\$20.14
					2020	\$9.02
					2019	\$4.99
					2018	\$2.95
					2015	\$0.19
					2013	\$0.10
					2010	\$0.09
				Fund	d Total:	\$132,636.43
				Distric	t Total:	\$132,636.43
				Totals by Year:	2023	\$132,249.17
					2022	\$185.31
					2021	\$134.84
					2020	\$40.89
					2019	\$17.24
					2018	\$8.21
					2015	\$0.42
					2013	\$0.20
						,

\$0.15



District Fund Account	Description	Year	Period Revenue
MONROE SCHOOL DISTRICT 1J			
45-4102 MONROE SCHOOL DISTRICT	Г1J		
45-4102-27101	Revenue	2023	\$6,004.55
		2022	\$8.19
		2021	\$5.59
		2020	\$1.34
		2019	\$0.52
		2018	\$0.28
		2015	\$0.01
45-4102-27102	Interest Revenue	2022	\$0.58
		2021	\$0.99
		2020	\$0.37
		2019	\$0.22
		2018	\$0.15
		Fund Total:	\$6,022.79
		District Total:	\$6,022.79
		Totals by Year: 2023	\$6,004.55
		2022	\$8.77
		2021	\$6.58
		2020	\$1.71
		2019	\$0.74
		2018	\$0.43
		2015	\$0.01



OREGON	1-01-2020 10 11-00-2020		
District Fund Account Des	scription	Year	Period Revenue
OAKRIDGE SCHOOL DISTRICT 76			
45-4076 OAKRIDGE SCHOOL DISTRICT 76			
45-4076-27101 Re	/enue	2023	\$122,063.24
		2022	\$173.95
		2021	\$116.34
		2020	\$27.99
		2019	\$10.78
		2018	\$4.47
		2015	\$0.14
		2013	\$0.06
		2010	\$0.04
45-4076-27102 Inte	rest Revenue	2022	\$12.32
		2021	\$20.43
		2020	\$7.92
		2019	\$4.40
		2018	\$2.50
		2015	\$0.11
		2013	\$0.06
		2010	\$0.05
	Fund	l Total:	\$122,444.80
	District	Total:	\$122,444.80
	Totals by Year:	2023	\$122,063.24
		2022	\$186.27
		2021	\$136.77
		2020	\$35.91
		2019	\$15.18
		2018	\$6.97
		2015	\$0.25
		2013	\$0.12
		2010	\$0.09



OREGON	_	<u>'</u>	10111 11 01 2020 10 11 00 2020			
District	Fund	Account	Description		Year	Period Revenue
PLEASA	NT HILL	SCHOOL DISTRICT 1				
	45-4001	PLEASANT HILL SCHOOL DISTRIC	Г1			
		45-4001-27101	Revenue		2023	\$329,099.89
					2022	\$477.34
					2021	\$322.02
					2020	\$75.50
					2019	\$28.03
					2018	\$12.58
					2015	\$0.38
					2013	\$0.14
					2010	\$0.10
		45-4001-27102	Interest Revenue		2022	\$33.81
					2021	\$56.54
					2020	\$21.36
					2019	\$11.44
					2018 2015	\$7.06 \$0.30
					2013	\$0.30 \$0.15
					2013	\$0.13 \$0.14
					2010	φυ. 14
				Fund	l Total:	\$330,146.78
				Distric	t Total:	\$330,146.78
				Totals by Year:	2023	\$329,099.89
					2022	\$511.15
					2021	\$378.56
					2020	\$96.86
					2019	\$39.47
					2018	\$19.64
					2015	\$0.68
					2013	\$0.29

\$0.24



District	Fund	Account	Description		Year	Period Revenue
SIUSLA	w sсно	DL DISTRICT 97J				
	45-4097	SIUSLAW SCHOOL DISTRICT 97J				
		45-4097-27101	Revenue		2023	\$680,562.64
					2022	\$933.71
					2021	\$637.48
					2020	\$151.31
					2019	\$58.13
					2018	\$29.32
					2015	\$0.90
					2013	\$0.39
		45 4007 07400			2010	\$0.28
		45-4097-27102	Interest Revenue		2022	\$66.13
					2021 2020	\$111.93
					2020	\$42.82 \$23.71
					2019	\$16.44
					2015	\$0.73
					2013	\$0.39
					2010	\$0.37
				Fund	d Total:	\$682,636.68
				Distric	t Total:	\$682,636.68
				Totals by Year:	2023	\$680,562.64
					2022	\$999.84
					2021	\$749.41
					2020	\$194.13
					2019	\$81.84
					2018	\$45.76
					2015	\$1.63
					2013	\$0.78
					2010	\$0.65



OREGON						
District	Fund	Account	Description		Year	Period Revenue
SOUTH	LANE SO	HOOL DISTRICT 45J				
	45-404	SOUTH LANE SCHOOL DISTRICT	45J			
		45-4045-27101	Revenue		2023	\$787,580.92
					2022	\$1,076.64
					2021	\$732.04
					2020	\$175.26
					2019	\$63.52
					2018	\$28.64
					2015	\$0.83
					2013	\$0.36
					2010	\$0.24
		45-4045-27102	Interest Revenue		2022	\$76.25
					2021	\$128.53
					2020	\$49.61
					2019	\$25.91
					2018	\$16.06
					2015	\$0.67
					2013	\$0.36
					2010	\$0.33
				Fund	Total:	\$789,956.17
				District	Total:	\$789,956.17
				Totals by Year:	2023	\$787,580.92
					2022	\$1,152.89
					2021	\$860.57
					2020	\$224.87
					2019	\$89.43
					2018	\$44.70
					2015	\$1.50
					2013	\$0.72
						, <b>=</b>

\$0.57

2010



# Fund Revenue Distribution For Period

From 11-01-2023 To 11-03-2023

District	Fund	Account	Description		Year	Period Revenue
SPRING	FIELD SO	CHOOL DISTRICT 19				
	45-4019	SPRINGFIELD SCHOOL DISTRICT 19				
		45-4019-27101	Revenue		2023	\$2,602,663.51
					2022	\$3,598.84
					2021	\$2,427.64
					2020	\$587.80
					2019	\$226.17
					2018	\$96.15
					2015	\$2.96
					2013	\$1.18
		o			2010	\$0.79
		45-4019-27102	Interest Revenue		2022	\$254.91
					2021	\$426.25
					2020 2019	\$166.36
					2019	\$92.29 \$53.91
					2015	\$2.39
					2013	\$1.20
					2010	\$1.07
				Func	I Total:	\$2,610,603.42
				Distric	t Total:	\$2,610,603.42
				Totals by Year:	2023	\$2,602,663.51
					2022	\$3,853.75
					2021	\$2,853.89
					2020	\$754.16
					2019	\$318.46
					2018	\$150.06
					2015	\$5.35
					2013	\$2.38
					2010	\$1.86



# Fund Revenue Distribution For Period

From 11-01-2023 To 11-03-2023

District	Fund	Account	Description		Year	Period Revenue
PORT O	F SIUSLA	AW				
	75-0000	PORT OF SIUSLAW				
		75-0000-27101	Revenue		2023	\$25,321.34
					2022	\$34.76
					2021	\$23.74
					2020	\$5.66
					2019	\$2.19
					2018	\$0.93
					2015	\$0.03
					2013	\$0.01
					2010	\$0.01
		75-0000-27102	Interest Revenue		2022	\$1.51
					2021	\$2.56
					2020	\$0.98
					2019	\$0.60
					2018	\$0.38
					2015	\$0.01
					2013	\$0.01
					2010	\$0.01
				Fund	Total:	\$25,394.73
				District	Total:	\$25,394.73
				Totals by Year:	2023	\$25,321.34
					2022	\$36.27
					2021	\$26.30
					2020	\$6.64
					2019	\$2.79
					2018	\$1.31
					2015	\$0.04
					2013	\$0.02
					2010	\$0.02



OREGON	_		F10111 11-01-2023 10 11-03-2023	,	
District	Fund	Account	Description	Year	Period Revenue
WESTER	RN LANE	AMBULANCE DISTRICT			
	65-0000	WESTERN LANE AMBUL	ANCE DISTRICT		
		65-0000-27101	Revenue	2023	\$122,567.74
				2022	\$168.23
				2021	\$114.76
				2020	\$27.35
				2019	\$10.51
				2018	\$4.47
				2015	\$0.14
				2013	\$0.06
				2010	\$0.03
		65-0000-27102	Interest Revenue	2022	\$7.33
				2021	\$12.38
				2020	\$4.78
				2019	\$2.92
				2018	\$1.85
				2015	\$0.07
				2013	\$0.04
				2010	\$0.02
				Fund Total:	\$122,922.68
				District Total:	\$122,922.68
				Totals by Year: 2023	\$122,567.74
				2022	\$175.56
				2021	\$127.14
				2020	\$32.13
				2019	\$13.43
				2018	\$6.32
				2015	\$0.21
				2013	\$0.10
				2010	\$0.05
				20.0	+0.00

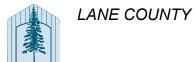


District	Fund	Account	Description	Year	Period Revenue
DEARBO	ORN ISLA	AND WATER CONTROL D	DISTRICT		
	68-9010	DEARBORN ISLAND	WATER CONTROL DISTRICT		
		68-9010-27101	Revenue	2020	\$0.08
				2019	\$0.03
				2018	\$0.01
		68-9010-27102	Interest Revenue	2020	\$0.02
				Fund Total:	\$0.14
				District Total:	\$0.14
				Totals by Year: 2020	\$0.10
				2019	\$0.03
				2018	\$0.01



# LANE COUNTY


District	Fund	Account	Description		Year	Period Revenue
DEXTER	SANITA	RY DISTRICT				
	74-0000	DEXTER SANITARY DISTRICT				
		74-0000-27101	Revenue		2023	\$1,376.22
					2022	\$1.42
					2021	\$0.93
					2020	\$0.22
					2019	\$0.09
					2018	\$0.03
		74-0000-27102	Interest Revenue		2022	\$0.06
					2021	\$0.11
					2020	\$0.04
					2019	\$0.03
					2018	\$0.02
				Fund	l Total:	\$1,379.17
				District	t Total:	\$1,379.17
				Totals by Year:	2023	\$1,376.22
					2022	\$1.48
					2021	\$1.04
					2020	\$0.26
					2019	\$0.12
					2018	\$0.05



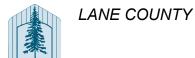
District Fu	und	Account	Description	Year	Period Revenue
FERTILE DI	ISTRIC	CT IMPROVEMENT			
68	8-6830	FERTILE DISTRICT IMPROVEMENT			
		68-6830-27101	Revenue	2021	\$0.11
				2020	\$0.02
				2019	\$0.01
		68-6830-27102	Interest Revenue	2021	\$0.01
				Fund Total:	\$0.15
				District Total:	\$0.15
				Totals by Year: 2021	\$0.12
				2020	\$0.02
				2019	\$0.01



District	Fund	Account	Description	Year	Period Revenue
MSPAR	RK COMM	MUNITY RELATIONS PROGRAM			
	57-0000	M S PARK COMMUNITY RELA	ATIONS FEE		
		57-0000-27101	Revenue	2023	\$3,212.86
				2022	\$4.58
				2021	\$3.24
				2020	\$0.78
				2019	\$0.30
				2018	\$0.14
				2015	\$0.01
		57-0000-27102	Interest Revenue	2022	\$0.19
				2021	\$0.35
				2020	\$0.13
				2019	\$0.08
				2018	\$0.06
				Fund Total:	\$3,222.72
				District Total:	\$3,222.72
				Totals by Year: 2023	\$3,212.86
				2022	\$4.77
				2021	\$3.59
				2020	\$0.91
				2019	\$0.38
				2018	\$0.20
				2015	\$0.01



District	Fund	Account	Description	Year	Period Revenue
UPPER V	WILLAMI	ETTE SOIL & WATER			
	68-688	UPPER WILLAMETTE SOI	L & WATER		
		68-6885-27101	Revenue	2023	\$168,596.53
				2022	\$231.20
				2021	\$157.23
		68-6885-27102	Interest Revenue	2022	\$10.06
				2021	\$16.97
				Fund Total:	\$169,011.99
				District Total:	\$169,011.99
				Totals by Year: 2023	\$168,596.53
				2022	\$241.26
				2021	\$174.20



# Fund Revenue Distribution For Period

From 11-01-2023 To 11-03-2023

eriod Revenue
\$30,306.82
\$40.98
\$25.51
\$6.71
\$2.62
\$1.15
\$0.02
\$0.01
\$0.01
\$1.78
\$2.75
\$1.17
\$0.73
\$0.47
\$0.01
\$0.01
\$0.01
\$30,390.76
\$30,390.76
\$30,306.82
\$42.76
\$28.26
\$7.88
\$3.35
\$1.62
\$0.03
\$0.02
\$0.02



District	Fund	Account	Description		Year	Period Revenue
CRESWI	ELL URB	AN RENEWAL DISTRICT				
	50-5160	CRESWELL URBAN RENEWAL				
		50-5160-27101	Revenue		2023	\$8,398.00
					2022	\$7.68
					2021	\$2.17
					2020	\$0.30
		50-5160-27102	Interest Revenue		2022	\$0.33
					2021	\$0.23
					2020	\$0.05
				Fund	Total:	\$8,408.76
				District	Total:	\$8,408.76
				Totals by Year:	2023	\$8,398.00
					2022	\$8.01
					2021	\$2.40
					2020	\$0.35



OREGON	-		FIOII 11-01-2023 10 11-03-202	.ა		
District	Fund	Account	Description		Year	Period Revenue
EUGENE	URBAN	RENEWAL DOWNTOWN				
	50-5031	<b>EUGENE URBAN RENEWAL DOW</b>	NTOWN			
		50-5031-27101	Revenue		2023	\$182,058.72
					2022	\$262.59
					2021	\$175.42
					2020	\$42.94
					2019	\$16.36
					2018	\$7.39
					2015	\$0.21
					2013	\$0.08
					2010	\$0.06
		50-5031-27102	Interest Revenue		2022	\$11.44
					2021	\$18.94
					2020	\$7.52
					2019	\$4.56
					2018	\$3.06
					2015	\$0.10
					2013	\$0.05
					2010	\$0.05
				Fund	l Total:	\$182,609.49
				Distric	t Total:	\$182,609.49
				Totals by Year:	2023	\$182,058.72
					2022	\$274.03
					2021	\$194.36
					2020	\$50.46
					2019	\$20.92
					2018	\$10.45
					2015	\$0.31
					2013	\$0.13
					2010	\$0.11
					_0.0	Ψ0.11



OREGON	-	•	10111 11 01 2020 10 11 00 2020			
District	Fund	Account	Description		Year	Period Revenue
EUGENE	URBAN	RENEWAL RIVERFRONT				
	50-5033	<b>EUGENE URBAN RENEWAL RIVERI</b>	FRONT			
		50-5033-27101	Revenue		2023	\$286,353.86
					2022	\$322.25
					2021	\$208.61
					2020	\$51.04
					2019	\$17.75
					2018	\$6.85
					2015	\$0.15
					2013	\$0.06
					2010	\$0.03
		50-5033-27102	Interest Revenue		2022	\$14.03
					2021	\$22.52
					2020	\$8.92
					2019	\$4.94
					2018	\$2.84
					2015	\$0.08
					2013	\$0.03
					2010	\$0.02
				Fund	d Total:	\$287,013.98
				Distric	t Total:	\$287,013.98
				Totals by Year:	2023	\$286,353.86
					2022	\$336.28
					2021	\$231.13
					2020	\$59.96
					2019	\$22.69
					2018	\$9.69
					2015	\$0.23
					2013	\$0.09
					_0.0	<b>43.00</b>

\$0.05

2010



District	Fund	Account	Description	Year	Period Revenue
SPRING		CONOMIC DEVELOPMENT AGE			
	50-5056	S SPRINGFIELD DOWNTOWN	URBAN RENEWAL		
		50-5056-27101	Revenue	2023	\$129,722.23
				2022	\$152.26
				2021	\$58.39
				2020	\$14.01
				2019	\$5.19
				2018	\$2.23
				2015	\$0.03
				2013	\$0.01
				2010	\$0.01
		50-5056-27102	Interest Revenue	2022	\$6.63
				2021	\$6.30
				2020	\$2.45
				2019	\$1.43
				2018	\$0.93
				2015	\$0.02
				2013	\$0.01
				Fund Total:	\$129,972.13
	50-5057			2022	¢400 020 <del>7</del> 0
		50-5057-27101	Revenue	2023	\$102,839.79
				2022	\$137.66
				2021	\$80.58
				2020	\$17.74
				2019	\$6.60 \$3.00
				2018	\$2.99
				2015	\$0.09
				2013	\$0.03
		E0 E0E7 27102	Interest Revenue	2010	\$0.01
		50-5057-27102	interest Revenue	2022	\$5.99
				2021	\$8.70 \$3.10
				2020	
				2019 2018	\$1.83 \$1.24
				2015 2013	\$0.04 \$0.02
				2013	\$0.02 \$0.01
				Fund Total:	\$103,106.42
				District Total:	\$233,078.55
				Totals by Year: 2023	\$232,562.02
				2022	\$302.54
				2021	\$153.97
				2021	\$37.30
				2019	\$15.05
				2018	\$7.39
				2015	\$0.18
				2013	\$0.07
				2010	\$0.03



OREGON		•	10111 11-01-2023 10 11-03-2023		
District	Fund	Account	Description	Year	Period Revenue
URBAN	RENEWA	AL AGENCY OF CITY OF FLORENCE			
	50-5043	FLORENCE URBAN RENEWAL			
		50-5043-27101	Revenue	2023	\$51,933.94
				2022	\$71.56
				2021	\$41.24
				2020	\$9.40
				2019	\$3.58
				2018	\$1.51
				2015	\$0.03
				2013	\$0.01
				2010	\$0.01
		50-5043-27102	Interest Revenue	2022	\$3.12
				2021	\$4.45
				2020	\$1.65
				2019	\$0.99
				2018	\$0.63
				2015	\$0.02
				2013	\$0.01
				2010	\$0.01
				Fund Total:	\$52,072.16
				District Total:	\$52,072.16
				Totals by Year: 2023	\$51,933.94
				2022	\$74.68
				2021	\$45.69
				2020	\$11.05
				2019	\$4.57
				2018	\$2.14
				2015	\$0.05
				2013	\$0.02
				2010	\$0.02




# Fund Revenue Distribution For Period

From 11-01-2023 To 11-03-2023

OREGON	`	· ·	011111-01-2020 10 11-00-2020			
District	Fund	Account	Description		Year	Period Revenue
VENETA	URBAN	RENEWAL AGENCY				
	50-5061	VENETA URBAN RENEWAL AGENCY	•			
		50-5061-27101	Revenue		2023	\$63,636.30
					2022	\$88.85
					2021	\$59.86
					2020	\$13.27
					2019	\$5.06
					2018	\$2.11
					2015	\$0.07
					2013	\$0.03
					2010	\$0.02
		50-5061-27102	Interest Revenue		2022	\$3.88
					2021	\$6.46
					2020	\$2.31
					2019	\$1.42
					2018	\$0.87
					2015	\$0.03
					2013	\$0.02
					2010	\$0.02
				Fund	Total:	\$63,820.58
				District	Total:	\$63,820.58
				Totals by Year:	2023	\$63,636.30
					2022	\$92.73
					2021	\$66.32
					2020	\$15.58
					2019	\$6.48
					2018	\$2.98
					2015	\$0.10
					2013	\$0.05
					2010	\$0.04



District	Fund	Account	Description	Year	Period Revenue
CRESW	ELL WAT	ER CONTROL DISTRICT			
	67-6707	CRESWELL WATER CO	NTROL DISTRICT		
		67-6707-27101	Revenue	2023	\$120.29
				2022	\$0.50
				2021	\$0.36
				2020	\$0.06
				2019	\$0.02
		67-6707-27102	Interest Revenue	2022	\$0.02
				2021	\$0.04
				Fund Total:	\$121.29
				District Total:	\$121.29
				Totals by Year: 2023	\$120.29
				2022	\$0.52
				2021	\$0.40
				2020	\$0.06
				2019	\$0.02



District	Fund	Account	Description	Year	Period Revenue
JUNCTI	ON CITY	WATER CONTROL-SPECIAL			
	68-6836	JUNCTION CITY WATER COM	NTROL - SPECIAL DISTRICT		
		68-6836-27101	Revenue	2023	\$2,873.97
				2022	\$3.87
				2021	\$2.42
				2020	\$0.61
				2019	\$0.23
				2018	\$0.11
		68-6836-27102	Interest Revenue	2022	\$0.17
				2021	\$0.26
				2020	\$0.10
				2019	\$0.06
				2018	\$0.05
				Fund Total:	\$2,881.85
				District Total:	\$2,881.85
				Totals by Year: 2023	\$2,873.97
				2022	\$4.04
				2021	\$2.68
				2020	\$0.71
				2019	\$0.29
				2018	\$0.16



Run: 11/13/2023 5:02:17 PM

# LANE COUNTY

District	Fund	Account	Description		Year	Period Revenue
RIVER R	OAD WA	TER CONTROL SUBDISTRICT 1				
	68-6845	RIVER ROAD WATER CONTROL SU	BDISTRICT 1			
		68-6845-27101	Revenue		2022	\$1.42
					2021	\$0.97
					2020	\$0.23
					2019	\$0.08
					2018	\$0.04
		68-6845-27102	Interest Revenue		2022	\$0.06
					2021	\$0.11
					2020	\$0.05
					2019	\$0.03
					2018	\$0.02
				Fund	d Total:	\$3.01
				Distric	t Total:	\$3.01
				Totals by Year:	2022	\$1.48
					2021	\$1.08
					2020	\$0.28
					2019	\$0.11
					2018	\$0.06



District	Fund	Account	Description	Year	Period Revenue			
BLUE RIVER WATER DISTRICT								
	67-6705	BLUE RIVER WATER DISTRICT						
		67-6705-27101	Revenue	2023	\$1,452.26			
				2022	\$1.91			
				2021	\$1.14			
				2020	\$0.38			
				2019	\$0.15			
				2018	\$0.07			
		67-6705-27102	Interest Revenue	2022	\$0.08			
				2021	\$0.12			
				2020	\$0.08			
				2019	\$0.04			
				2018	\$0.03			
				Fund Total:	\$1,456.26			
				District Total:	\$1,456.26			
			Totals b	y Year: 2023	\$1,452.26			
				2022	\$1.99			
				2021	\$1.26			
				2020	\$0.46			
				2019	\$0.19			
				2018	\$0.10			



District Fund Account	Description	Year	Period Revenue
GLENWOOD WATER DISTRICT			
67-6710 GLENWOOD WATER DISTRICT			
67-6710-27101	Revenue	2023	\$12,031.18
		2022	\$17.20
		2021	\$12.16
		2020	\$3.03
		2019	\$1.21
		2018	\$0.53
		2015	\$0.02
		2013	\$0.01
		2010	\$0.01
67-6710-27102	Interest Revenue	2022	\$0.75
		2021	\$1.31
		2020	\$0.53
		2019	\$0.34
		2018	\$0.22
		2015	\$0.01
		2013	\$0.01
		Fund Total:	\$12,068.52
		District Total:	\$12,068.52
		Totals by Year: 2023	\$12,031.18
		2022	\$17.95
		2021	\$13.47
		2020	\$3.56
		2019	\$1.55
		2018	\$0.75
		2015	\$0.03
		2013	\$0.02
		2010	\$0.01



# LANE COUNTY

# Fund Revenue Distribution For Period

From 11-01-2023 To 11-03-2023


District Fund	Account	Description	Year	Period Revenue			
HECETA WATER PUD							
67-671	5 HECETA WATER PUD						
	67-6715-27101	Revenue	2015	\$0.01			
			Fund Total:	\$0.01			
			District Total:	\$0.01			
			Totals by Year: 2015	\$0.01			



OREGON	`		F10111 11-01-2023 10 11-03-202			
District	Fund	Account	Description		Year	Period Revenue
JUNCTIO	ON CITY	WATER CONTROL DISTRICT				
	68-6835	JUNCTION CITY WATER CONTR	OL DISTRICT			
		68-6835-27101	Revenue		2023	\$23,603.92
					2022	\$31.12
					2021	\$20.67
					2020	\$4.93
					2019	\$1.92
					2018	\$0.80
					2015	\$0.02
					2013	\$0.01
					2010	\$0.01
		68-6835-27102	Interest Revenue		2022	\$1.35
					2021	\$2.23
					2020	\$0.85
					2019	\$0.53
					2018	\$0.33
					2015	\$0.01
					2013	\$0.01
					2010	\$0.01
				Fund	Total:	\$23,668.72
				District	Total:	\$23,668.72
				Totals by Year:	2023	\$23,603.92
					2022	\$32.47
					2021	\$22.90
					2020	\$5.78
					2019	\$2.45
					2018	\$1.13
					2015	\$0.03
					2013	\$0.02
					2010	\$0.02
						7



District	Fund	Account	Description		Year	Period Revenue
MARCO	LA WATE	ER DISTRICT				
	67-6725	MARCOLA WATER DISTRICT				
		67-6725-27101	Revenue		2023	\$988.15
					2022	\$1.37
					2021	\$0.92
				:	2020	\$0.22
				:	2019	\$0.08
				:	2018	\$0.04
		67-6725-27102	Interest Revenue		2022	\$0.05
					2021	\$0.11
					2020	\$0.04
					2019	\$0.03
				:	2018	\$0.02
				Fund <sup>1</sup>	Total:	\$991.03
				District '	Total:	\$991.03
				Totals by Year:	2023	\$988.15
					2022	\$1.42
					2021	\$1.03
					2020	\$0.26
					2019	\$0.11
					2018	\$0.06



District	Fund	Account	Description		Year	Period Revenue
MCKEN	ZIE PALI	SADES WATER SUPPLY C	ORP			
	67-6727	MCKENZIE PALISADE	S WATER SUPPLY CORP			
		67-6727-27101	Revenue		2023	\$462.31
					2022	\$0.65
					2021	\$0.46
					2020	\$0.11
					2019	\$0.04
					2018	\$0.02
		67-6727-27102	Interest Revenue		2022	\$0.03
					2021	\$0.04
					2020	\$0.02
					2019	\$0.01
				Fund	d Total:	\$463.69
				Distric	t Total:	\$463.69
				Totals by Year:	2023	\$462.31
					2022	\$0.68
					2021	\$0.50
					2020	\$0.13
					2019	\$0.05
					2018	\$0.02



OREGON	-		311 11 01 2020 10 11 00 2020			
District	Fund	Account	Description		Year	Period Revenue
RAINBO	W WATE	R & FIRE DISTRICT				
	67-6735	<b>RAINBOW WATER &amp; FIRE DISTRICT</b>				
		67-6735-27101	Revenue		2023	\$115,072.46
					2022	\$158.99
					2021	\$109.22
					2020	\$26.28
					2019	\$10.13
					2018	\$4.26
					2015	\$0.14
					2013	\$0.06
					2010	\$0.04
		67-6735-27102	Interest Revenue		2022	\$6.93
					2021	\$11.79
					2020	\$4.58
					2019	\$2.81
					2018	\$1.76
					2015	\$0.07
					2013	\$0.04
					2010	\$0.03
				Fund	d Total:	\$115,409.59
				Distric	t Total:	\$115,409.59
				Totals by Year:	2023	\$115,072.46
					2022	\$165.92
					2021	\$121.01
					2020	\$30.86
					2019	\$12.94
					2018	\$6.02
					2015	\$0.21
					2013	\$0.10
					_0.0	<b>43.10</b>

\$0.07

2010



OREGON		<u> </u>	11011111101202010111002020			
District	Fund	Account	Description	Y	/ear	Period Revenue
RIVER R	OAD WA	TER DISTRICT				
	67-6740	RIVER ROAD WATER DISTRICT				
		67-6740-27101	Revenue	2	2023	\$76,598.29
				2	2022	\$105.91
				2	2021	\$72.85
				2	2020	\$17.61
				2	2019	\$6.79
				2	2018	\$2.93
					2015	\$0.09
				2	2013	\$0.04
				2	2010	\$0.02
		67-6740-27102	Interest Revenue	2	2022	\$4.61
					2021	\$7.86
					2020	\$3.08
					2019	\$1.88
					2018	\$1.21
					2015	\$0.05
					2013	\$0.02
				2	2010	\$0.02
				Fund T	otal:	\$76,823.26
				District T	otal:	\$76,823.26
				Totals by Year: 2	2023	\$76,598.29
				2	2022	\$110.52
				2	2021	\$80.71
				2	2020	\$20.69
				2	2019	\$8.67
					2018	\$4.14
					2015	\$0.14
					2013	\$0.06
						ψ0.00

\$0.04

2010



District	Fund	Account	Description		Year	Period Revenue
SHANGE	RI LA WA	TER DISTRICT				
	67-6900	SHANGRI LA WATER DISTRICT				
		67-6900-27101	Revenue		2023	\$4,113.59
					2022	\$5.68
					2021	\$3.93
					2020	\$0.94
					2019	\$0.36
					2018	\$0.16
		67-6900-27102	Interest Revenue		2022	\$0.24
					2021	\$0.42
					2020	\$0.16
					2019	\$0.10
					2018	\$0.06
				Fund	Total:	\$4,125.64
				District	Total:	\$4,125.64
				Totals by Year:	2023	\$4,113.59
					2022	\$5.92
					2021	\$4.35
					2020	\$1.10
					2019	\$0.46
					2018	\$0.22



District	Fund	Account	Description	Year	Period Revenue
				Report Total:	\$44,779,857.59
				Totals by Year: 2023	\$44,637,380.64
				2022	\$67,102.12
				2021	\$51,063.64
				2020	\$14,090.18
				2019	\$6,609.15
				2018	\$3,356.86
				2015	\$105.00
				2013	\$50.00
				2010	\$100.00

(End of Report)